

### ST. DOMINIC-JACKSON MEMORIAL HOSPITAL



# 2019-2021

**COMMUNITY HEALTH NEEDS ASSESSMENT** 

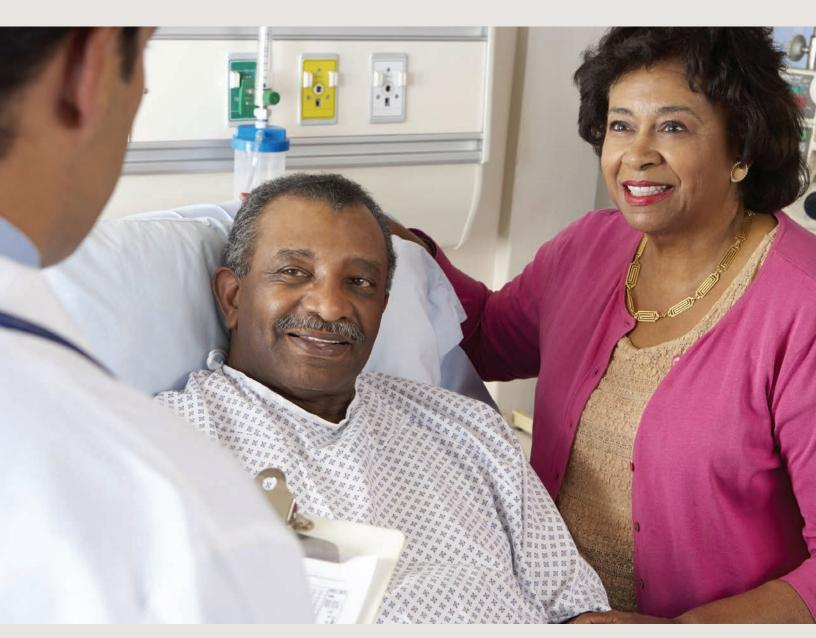


### **TABLE OF CONTENTS**

Introduction	Qualitative and Quantitative Primary Data Collection 27
Organizational Overview	Qualitative Interviews and Discussion Groups 28
<i>The Mission</i>	Community Strengths
Signs of Excellence	Vulnerable Populations
The Calling 2	Themes and Areas of Consensus Among Discussion Groups 28
<i>The Outreach</i> 3	Initial Top Needs
Description of the Community Served 4	Personal "Top Three" Overall30
Previous Community Needs Rankings	Consensus Challenges Overall30
Summary of 2019-2021 Prioritized Community Needs 5	Quantitative Community Telephone Survey32
Community Health Needs Assessment 2019-2021 6	Consumer Health Behaviors
Assessment Methodology 6	Health Issues Needing More Focus
How To Use This Study6	Two-phase Needs Prioritization Process 36
Community Health Needs Assessment Participants 6	Phase 1 Prioritized List of Needs
Methodology Components6	Phase 2 Prioritized List of Needs
Highlights of a Changing Population Health	Implementation Strategy Considerations39
Environment7	<b>Appendices</b>
Overview of Health Status Changes	Appendix A: Community Health Needs
Strategic Secondary Research	Assessment Survey41
Demographic and Economic Indicators	Appendix B: Activities in Response to 2016-2018
<i>Key Measures</i>	Prioritized Needs
Median Age and Gender 12	Appendix C: List of Prioritized Community Needs 44
<i>Ethnicity/Race</i>	Appendix D: Focus Group Moderator's Guides 45
Projection for Populations Born Before 1965 15	Appendix E: Focus Group Details by Group 48
Social and Physical Environment	Community Members, Group 1
Educational Attainment	St. Catherine's Village Residents
<i>Poverty Status</i>	New Directions Group
Sexually Transmitted Infections	Patient Advisory Group
Leading Causes of Death	Organizational Leaders
Access to Care	Appendix F: Leadership Prioritization Presentation 50
Provider Concentrations	Appendix G: Existing Nursing, Assisted Living
Health Insurance	or Residential Care Facilities57
Transportation	Appendix H: Organizations Included in CHNA
Brief Health Status Summary	Research Outreach Efforts58
Service Access and Utilization	Appendix I: Community Survey Frequency Tables 59
Principal Diagnosis Groupings of St. Dominic's Patients 25	Appendix J: Community Services Resource Guide 68



# 2019-2021 Community Health Needs Assessment



INTRODUCTION Every three years St. Dominic's conducts an assessment of the wellness and needs of community members, as well as of the available resources to fulfill their needs. The resulting document which follows is known as the Community Health Needs Assessment. It is used as a blueprint over the succeeding years to develop or support programs and services aimed at fulfilling the identified needs.

# **THE MISSION** *Inspired by the teachings of Jesus Christ and the witness of our founding Dominican Sisters, we provide compassionate care and bope as a bealing ministry of the Catholic Church.*



### Organizational Overview

St. Dominic-Jackson Memorial Hospital (St. Dominic Hospital), a 571-bed acute care facility in Jackson, Mississippi, traces its history to 1946, when the Dominican Sisters of Springfield, Ill., purchased the Jackson Infirmary in the center of the city. The infirmary was the foundation for a health system that today includes the acute care hospital, a continuing care community and a full range of outpatient and community services.

St. Dominic Hospital employees contribute to community member welfare not only through the provision of health services but also via voluntary community service and by employee funded charitable contributions to many local organizations in need.

St. Dominic Health Services, Inc. (St. Dominic Health Services or SDHS) sponsored by the Dominican Sisters, is the parent organization operating St. Dominic Hospital as well as St. Catherine's Village and St. Dominic Madison Health Services, Inc. In addition, St. Dominic Health Services operates Community Health Services—St. Dominic, Inc., which incorporates the outreach services of The Club at St. Dominic's, New Directions for Over 55, St. Dominic Community Health Clinic and the Care-A-Van screening program. As a whole, all of the services, entities and hospital are collectively referred to as St. Dominic's.

The St. Dominic's family of caregivers not only serves patients but also contributes to an atmosphere of care and compassion for those outside the hospital's walls. St. Dominic's strives to not only provide care for the sick but also to offer education and wellness services in order to improve the health status of the community and eliminate risk factors for more serious health problems.

### Signs of Excellence

St. Dominic's commitment to its patients is illustrated through:

- Consistently high patient satisfaction scores
- · Ongoing clinical performance initiatives
- Excellent medical outcomes
- National designations and awards

These outward signs of excellence are a result of St. Dominic's choice to focus on the patient, extending a level of compassion, quality, care and service that meets changing health care trends.

### The Calling

Every human life is a sacred gift from God. At St. Dominic's, the team of caregivers view each individual as special — to be treated with the utmost respect. No matter the phase of life, St. Dominic's goal is to provide patients with exceptional care for all aspects of the human existence — body, mind and spirit. St. Dominic's strives to not only provide care for the sick but also to offer education and wellness services in order to improve the health status of the community and eliminate risk factors for more serious health problems.

God has called the Dominican Sisters to administer compassion and health care in His name to the people of Mississippi. St. Dominic's fulfills this mission through advanced medical services in a state-of-the-art hospital and outpatient center, through caring for older adults in a continuing care retirement facility, through primary and urgent care services, into the community through a number of wellness and outreach programs.

THE OUTREACH St. Dominic's mission is put into action by establishing community and performing service in the name of Jesus Christ. To St. Dominic's, that means giving of our time, talents and resources to make the community a better place to live. St. Dominic's family of caregivers not only serves its patients, but also contributes to an atmosphere of care and compassion for those outside the hospital walls. Examples of some of these outreach efforts are shown below.

### Care-A-Van Outreach Program

One way that St. Dominic's reaches beyond its hospital walls and into the community is through its Care-A-Van outreach program. With health prevention as its focus, this 42-foot mobile screening bus travels throughout Central Mississippi conducting both screenings and educational programs for school-age children and the elderly. Each year the Care-A-Van program records over 12,000 direct contacts with children and senior adults at risk for health problems. These contacts represent over 2,000 hours of service from the Care-A-Van staff and volunteers.

### St. Dominic Community Health Clinic

In the mid-1990s, St. Dominic's recognized the need to provide health care services for the homeless and working poor of Jackson's inner city. Through close ties with Stewpot Community Services and the Central Urban Ministry Center, St. Dominic's Community Clinic was established to serve those who cannot afford basic medical care. In addition to primary health care services, the clinic provides a variety of educational programs for children, adolescents and adults in an effort to promote disease prevention and safety among these segments of the population.

### New Directions for Over 55

Realizing the population as a whole is aging, St. Dominic's created a wellness program to meet the unique needs of mature adults. Built on the premises that social interaction, enrichment opportunities and wellness education help promote healthy, active lifestyles among seniors, New Directions for Over 55 brings all these and numerous benefits together in a membership-based program.

### The Club at St. Dominic's

In the early 1980s, St. Dominic's began offering the general public and the corporate community a resource that focused on health prevention and total wellness. Today, The Club at St. Dominic's operates a leading fitness and wellness facility for individuals and families, St. Dominic's employees and local businesses wanting to improve the health of their workforce.

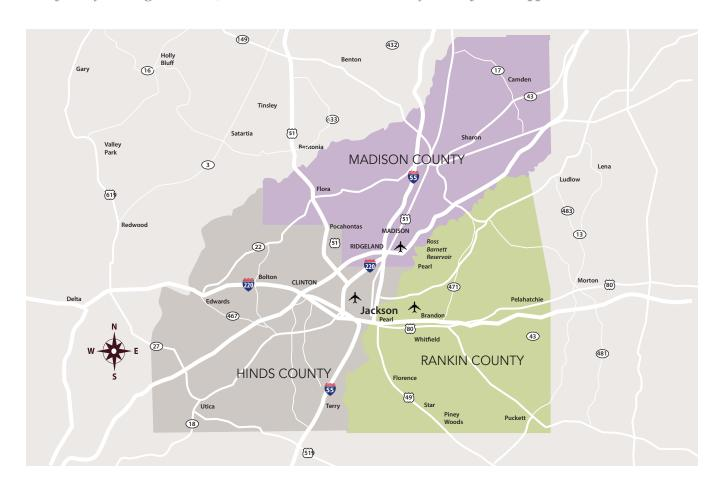
### Madison School Nurse Program

Since its launch in 2008, St. Dominic's Madison School Nurse Program has provided school nurses to the elementary and middle schools in the Madison County School District. The program expanded in 2014 to provide an outreach program to Velma Jackson High School.



### **DESCRIPTION OF THE COMMUNITY SERVED** St. Dominic Hospital is a 571-bed acute

care facility serving the Hinds, Madison and Rankin tri-county area of Mississippi.



### **HINDS COUNTY**

Population: 239,497

Percent African-American: 71.7% Median household income: \$38,773

Median age: 35.9

### MADISON COUNTY

Population: 104,618

Percent African-American: 38.1% Median household income: \$65,924

Median age: 37.9

### **RANKIN COUNTY**

Population: 152,080

Percent African-American: 19.8% Median household income: \$59,370

Median age: 37.2

Hinds County includes nearly half of the service area population. The county's racial make-up is predominantly (71.7%) African American. In addition, residents have a much lower median household income compared to Madison and Rankin Counties and a higher percentage who indicate that they have a poor or fair health status. These two indicators often correlate with a higher level of community health needs.

Madison County residents tend to have higher household income and better health status compared to Hinds County. The county is racially diverse, with nearly 40% of its residents being African American.

Rankin County is the least racially diverse county in the St. Dominic's service area, as only one of five residents (19.8%) are African American. Rankin and Madison Counties have fewer people living in poverty than Hinds County (6.4% and 9.3% compared to Hinds' 25%).

### **Previous Community Needs Rankings**

Based on the 2016–2018 assessment activities, the hospital enacted specific programs designed to impact the identified needs. The hospital developed implementation plan activities for the top three needs which also impact access to care and several related needs.

# 2016-2018 Prioritized Community Needs Rank Health Need 1 Access to care – affordable health care, prescriptions and related services; transportation to health care appointments; and, integration of care between providers 2 Behavioral health or mental health – Access, early detection and intervention 3 Chronic disease care and screening – especially for heart disease, cancer, diabetes, stroke and obesity 4 HIV prevention and treatment Managing the expected growth in senior health services – Having enough physicians and other health care providers to serve a growing need

St. Dominic's has actively developed and implemented programs to address the prioritized needs. The table in Appendix B summarizes activities undertaken by the hospital to address the prioritized needs identified in the 2016-2018 CHNA.

# SUMMARY OF 2019-2021 PRIORITIZED COMMUNITY NEEDS Several methodologies were combined to develop a comprehensive and prioritized list of 2019-2021 community needs.

The resulting prioritized list of community needs fall into three categories: Affordable Health care, Mental Health and Substance Abuse, and Lifestyle-related Conditions. The breadth of the categories of needs allows St. Dominic's to continue (or possibly expand) successful existing programs and to develop innovative approaches to possibly addressing multiple needs simultaneously. The list of the top need categories and more detailed opportunities for improvement are shown below.

Rank	Health Need	
1	<ul> <li>Access to Affordable Health care</li> <li>Insurance coverage / co-pays / deductible</li> <li>Prescription medication assistance</li> </ul>	
	<ul> <li>People with existing challenges of access to care (e.g.</li> <li>People requiring behavioral health and medical / phy</li> </ul>	· · · · · · · · · · · · · · · · · · ·
	physical health issues	d those with co-morbid behavioral health and medical
	Services for families facing homelessness	
2	Mental Health and Substance Abuse	
	MH and SA crisis services for adults	• Medication Assisted Treatment (MAT) programs
	Will and on crisis services for addits	medication hosisted meatinem (mm) programs
	MH counseling for adults	Community Opioid strategies
	THE MALE SIT CAUSE STATES TO MICHAEL	( ) 1
	MH counseling for adults	Community Opioid strategies
3	<ul><li>MH counseling for adults</li><li>Counseling for children and adolescents with</li></ul>	<ul><li>Community Opioid strategies</li><li>Post addiction support</li></ul>
3	<ul> <li>MH counseling for adults</li> <li>Counseling for children and adolescents with mental illness or substance use issues</li> </ul>	<ul><li>Community Opioid strategies</li><li>Post addiction support</li></ul>
3	<ul> <li>MH counseling for adults</li> <li>Counseling for children and adolescents with mental illness or substance use issues</li> </ul> Lifestyle-related Conditions	<ul> <li>Community Opioid strategies</li> <li>Post addiction support</li> <li>Endocarditis in the inpatient setting</li> </ul>

The Two-Phase 2 evaluation process used to arrive at the key areas of priority emphasis for future years is described in detail in the report.

# Community Health Needs Assessment 2019-2021

### ASSESSMENT METHODOLOGY

### How To Use This Study

This study provides information about the approach and findings from the St. Dominic's Community Health Needs Assessment (CHNA). It includes a comprehensive review of health data and community input on issues relevant to community health in the Hinds, Madison, Rankin tri-county area that St. Dominic's serves. The assessment covers a wide range of topics and with community inputs helps to foster ongoing community discussion. We invite the reader to investigate and use the information in this report to help move toward solutions, the creation of goals and the implementation of activities leading to improved community health.

### Community Health Needs Assessment Participants

St. Dominic Hospital reached out to an expansive and highly diverse group of individuals to participate in its CHNA leadership team and to contribute insight from community service organizations. Each member provided project insight, feedback regarding perceptions of area health needs, data evaluation and other guidance during the CHNA process. These individuals had a breadth of community health vision, knowledge and power to impact the well-being of the service area.

### Methodology Components

The St. Dominic Hospital CHNA methodology includes a combination of quantitative and qualitative research methods designed to evaluate perspectives and opinions of area stakeholders and healthcare consumers — especially those from underserved populations. The methodology that was used helped prioritize the needs and establish a basis for continued community engagement — in addition to simply developing a broad, community-based list of needs.

The major sections of the methodology include the following:

 Strategic secondary research – This type of research includes a thorough analysis of previously published materials that provide insight regarding the community profile and health-related measures. The "demographics and key indicators" table is shown below while others follow or are included in the appendices of this report.

- Qualitative Interviews and Discussion Groups This
  primary research includes discussion groups and interviews
  with St. Dominic Hospital leadership, other community
  service providers and health care consumers who represent
  a span of healthcare consumers in the PSA.
- Quantitative Community Survey Another form of primary research utilized in this methodology are quantitative community surveys. A randomized large sample (n=300) telephone survey was done among adults (age 18+) in the primary service area. The survey included equal representation of all three counties and proportional representation of African Americans and other racial groups, as well as a diverse mix of economic strata and educational attainment levels.
- Two-phase Needs Prioritization Process Following the secondary research, qualitative interviews and the community rating of over 25 community health issues, an initial Phase 1 prioritized list of needs was created. Development of the initial list involved asking over 325 community and leadership team members: What do you think are the top one or two greatest health issues in the community? In Phase 2 the top needs were then evaluated to arrive at the key areas of priority emphasis for future years.
- Multivariate Data Analysis, Information Synthesis, and Report Creation – Crescendo analyzed response data and developed tables and graphs that illuminate the results found in this report. The survey, accompanying frequency tables and cross tabulations are contained in the Appendices.



### HIGHLIGHTS OF A CHANGING POPULATION HEALTH ENVIRONMENT

The three-year period from 2016-2018 saw multiple population health changes across the St. Dominic's service area and the nation.

### Overview of Health Status Changes

Several longitudinal data sources were combined to develop an overview of the key changes in the service area. Most notably:

- The population has grown by 2.7%.
- The HIV Rate has steadily increased.

- Median Household Income has grown by 5.8%.
- Food insecurity has risen.

Demographics			
Measure	Service Area (2010)	Service Area (2018)	Change
Total Population	483,199	496,195	+12,996
Income	\$48,049	\$50,810	+\$2,761
Living in Poverty	16.4%	15.9%	-0.5%
Disabled	12.2%	12.2%	0.0%

SOURCE: 2018 American Community Survey, 2010 American Community Survey

- Population has increased by nearly 13,000.
- The poverty rate has fallen slightly, from 16.4% to 15.9%.

Health Status Indicators						
Measure	Service Area (2010)	Service Area (2018)	Change			
HIV Rate	739.8	746.4	+0.9%			
Age Adjusted Mortality	902.7	857.8	-5.0%			
Child Mortality	81.7	N/A	N/A			
Food Insecurity	20.0%	29.0%	+9.0%			

SOURCE: County Health Rankings, 2015 Datasets, County Health Rankings, 2010 Datasets

- The HIV rate has slowly risen (+0.9%).
- More residents of the service area experience food insecurity compared to 2010 (+9.0%).

Chronic Disease Prevalence <sup>1</sup>						
Measure	Service Area (2010)	Service Area (2018)	Change			
Heart Disease	233.8	201.4	-13.8%			
Cancer	192.9	177.6	-7.9%			
Diabetes	12.6%	11.2%	-1.4%			
Stroke	46.4	41.0	-11.6%			
Obesity	31.6%	32.2%	+0.6%			

SOURCE: County Health Rankings, 2015 Datasets, County Health Rankings, 2010 Datasets

- Almost all chronic disease prevalence is down.
- Obesity is up slightly, from 31.6% to 32.2%.

Health Outcomes have remained relatively unchanged. Premature deaths are down, while measures such as poor Mental and Physical health are similar to 2010 averages.

Health Outcomes						
Measure	Service Area (2010)	Service Area (2018)	Change			
Premature Deaths <sup>2</sup>	9,188.8	8,763.8	-425.0			
Self-Report Fair or Poor Health	18.0%	19.0%	+1.0%			
Poor Mental Health Days	3.5	3.7	0.2			
Low Birth Weight	13.4%	12.4%	-1.0%			

SOURCE: County Health Rankings, 2018 and 2010 Datasets, Community Commons 2015 and 2010 Datasets

Clinical Care						
Measure	Service Area (2010)	Service Area (2018)	Change			
Uninsured	18.0%	12.0%	-6.0%			
Patient to PCP Ratio <sup>3</sup>	1258:1	1259:1	1			
Mental Health Provider Ratio <sup>4</sup>	982:1	652:1	-330			

SOURCE: Community Commons 2015 and 2010 Datasets

<sup>&</sup>lt;sup>1</sup> Percentage and/or rates per 100,000 population

<sup>&</sup>lt;sup>2</sup> Per 100,000 population

<sup>&</sup>lt;sup>3</sup> Number of residents per provider

<sup>&</sup>lt;sup>4</sup> Number of residents per provider

Social and Economic Factors					
Measure	Service Area (2010)	Service Area (2018)	Change		
HS Graduation Rate	76.0%	89.3%	13.3%		
Unemployment	7.2%	4.8%	-2.4%		
Children in Poverty	29.0%	23.0%	-6.0%		
Housing Problems	17.0%	17.0%	-		

SOURCE: County Health Rankings, 2018 and 2010 Datasets

- The number of children in poverty has declined in the St. Dominic Hospital Service Area. (29% to 23%).
- A higher percentage of the population in 2018 are high school graduates (89.3) than in 2010 (76.0%).



# Strategic Secondary Research



**DEMOGRAPHIC AND ECONOMIC INDICATORS** Population, age and disability status tend to drive the need for health care services while income, education and poverty level highly correlate to them. The following analysis of demographic factors such as these highlights the growing need for health care services in the area, as well as identifies structural causes of health care service usage.

As identified in the most recent U.S. Census, service area residents tend to have several characteristics that heighten the urgency of developing a clear, proactive approach to meeting the health needs in the service area. Relative to the current status and compared to key national and state of Mississippi averages, the service area has the following characteristics:

- A lower median age among African American residents and a higher median age among white residents
- Lower median household incomes than the national average.
- More educational attainment than the Mississippi average
- · Higher disability rates

The following demographic tables and discussion present key data reflecting these summary points and highlight the impact on community needs and the prioritization of issues.

### **Key Measures**

The St. Dominic Hospital service area on average experiences better health quality measures than Mississippi as a whole. However, in many cases, Hinds County lags both the State, National and Service area averages.

<b>Key Population Me</b>	easures					
Measure	United States	Mississippi	Hinds Co.	Madison Co.	Rankin Co.	Service Area
Population	325,719,178	2,984,100	239,497	104,618	152,080	496,195
Median Age	38.1	37.5	35.1	36.9	36.9	36.3
Median Household Income	\$55,322	\$40,528	\$38,773	\$65,924	\$59,370	\$50,810
% Living in Poverty	11%	17.1%	19.9%	9.3%	6.4%	11.9%
Ethnicity						
% White	62.0%	57.2%	25.7%	55.9%	75.2%	52.2%
% African American	12.3%	37.4%	71.1%	38.1%	19.8%	42.9%
% Hispanic or Latino	17.3%	2.9%	1.5%	2.8%	2.5%	2.3%
% Asian or Pacific Islander	5.2%	1.0%	0.8%	2.4%	1.1%	1.4%
% Two or More Races	2.3%	1.0%	0.6%	0.5%	1.0%	0.7%
% No High School Diplom	na 12.3%	15.5%	12.6%	8.7%	9.1%	10.7%
% 16+ Unemployed	4.7%	5.5%	6.5%	3.7%	3.2%	4.8%

SOURCE: American Community Survey 2017

- Hinds County is the poorest in the service area, with a Median Household Income of \$38,773.
- The overall service area's poverty rate (11.9%) is better than the Mississippi average (17.4%) but higher than the National average (11.0%).
- Hinds County is the largest of the three counties making up the St. Dominic Hospital service area, with a population of 239,497.

### Median Age and Gender

The large difference between the median ages of African American and white community members indicates that programs designed to meet the needs of particular age groups may also benefit from an additional focus on cultural issues or other factors present in different racial groups.

Median Age and Gender						
Measure	United States	Mississippi	Hinds Co.	Madison Co.	Rankin Co.	Service Area
Median Age	38.1	37.5	35.1	36.9	36.9	36.3
Median Age by Ethni	icity					
White	40.7	41.4	47.1	40.3	39.4	42.2
African American	34.2	33.3	31.9	33.0	35.4	33.4
Hispanic or Latino	29.2	24.1	29.4	20.3	25.9	25.2
Asian	37.1	35.5	44.4	38.2	29.0	37.2

SOURCE: American Community Survey 2017

- The median age of whites in Hinds County is nearly 50% higher than that of African Americans.
- Similar, though slightly smaller, differences are present in Madison and Rankin Counties.
- Hinds County has the highest median age of the three counties in the St. Dominic's service area.

Population 65 Years and Over							
Measure	United States	Mississippi	Hinds Co.	Madison Co.	Rankin Co.	Service Area	
Age 65+	15.6%	15.7%	14.9%	13.9%	16.0%	14.9%	
Age 65+ by Ethnicity	Age 65+ by Ethnicity						
White	18.9%	19.5%	25.4%	16.6%	24.1%	22.0%	
African American	11.1%	10.6%	10.2%	9.4%	8.9%	9.5%	
Hispanic or Latino	6.1%	3.7%	4.6%	2.7%	3.5%	3.6%	
Asian	12.9%	8.6%	6.2%	7.1%	9.2%	7.5%	
Two or More Races	6.1%	7.5%	6.7%	6.0%	6.0%	6.2%	

SOURCE: ESRI Data 2018

• There is a much higher percentage of older white residents in the St. Dominic's service area.

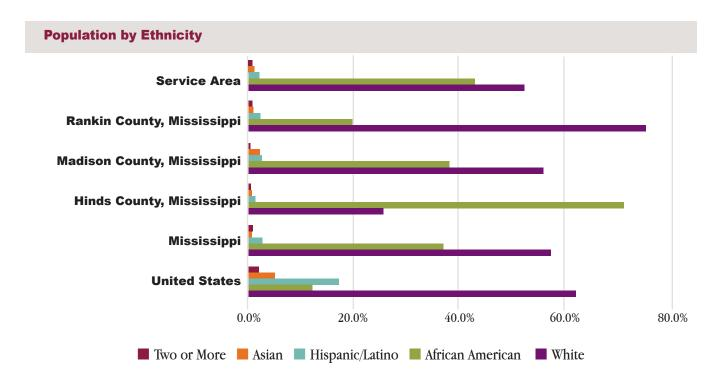
### Ethnicity/Race

A large portion of the service area population (nearly half of African Americans and approximately one-third of whites) is under 30 years of age indicating that pediatric services and "young family"-oriented services may be needed.

Age of Population	on by Ethnicity					
Measure	United States	Mississippi	Hinds Co.	Madison Co.	Rankin Co.	Service Area
Under 18						
White	22.1%	22.3%	17.5%	24.6%	24.1%	22.4%
African American	19.1%	31.1%	30.9%	32.7%	30.3%	31.1%
18 to 29						
White	13.0%	12.7%	11.6%	10.3%	12.9%	11.8%
African American	15.3%	15.4%	16.4%	14.9%	15.5%	16.1%
30 to 44						
White	18.3%	18.1%	16.2%	18.6%	20.8%	18.9%
African American	20.3%	19.8%	20.2%	21.1%	23.6%	20.8%
45 to 64						
White	27.7%	27.4%	29.1%	29.8%	27.2%	28.1%
African American	24.0%	22.8%	22.1%	21.8%	22.0%	22.1%
65 and Older						
White	18.9%	19.5%	25.4%	16.6%	16.5%	18.6%
African American	11.1%	10.6%	10.2%	9.4%	8.7%	9.9%

SOURCE: ESRI Data 2018

- According to the U.S. Census Bureau, 2015 estimates, the population in the primary service area of Hinds, Madison and Rankin counties is approximately 496,000 people. Reflective of statewide demographics, nearly a quarter of all residents in these areas are under 18 years of age. The percent of those 65 and over is lower than the statewide representation of the senior citizen population.
- In the aggregated service area, approximately one in four residents are under age 18. In Hinds and Madison Counties, slightly more than three of ten (30.9%, 32.7% respectively) African Americans are under age 18.
- Approximately one of five service area residents are in the 18 to 29 age group.
- Rankin County has more similar age distribution patterns between African Americans and whites than Madison or Hinds Counties.
- In Hinds County, more than 25% of whites are over age 65. Hinds County and the entire service area have a disproportionate number of white and African American seniors.
- About three of ten whites in each county are between 45 and 64 years old typically, in large part the "Baby Boomer" group characterized by the presence of older/fewer children at home, more active lifestyles and more positive health profiles than seniors.
- Fewer than one in 12 African Americans are age 65 or older.



The population is highly diverse along racial characteristics - reflecting the rich cultural qualities and demographic variations of the region. Given the differences, analysis of the needs (and development of programs to address the needs) may benefit from consideration of cultural nuances.

Population by Ethnicity								
Measure	United States	Mississippi	Hinds Co.	Madison Co.	Rankin Co.	Service Area		
White	62.0%	57.2%	25.7%	55.9%	75.2%	52.2%		
African American	12.3%	37.4%	71.1%	38.1%	19.8%	42.9%		
Hispanic or Latino	17.3%	2.9%	1.5%	2.8%	2.5%	2.3%		
Asian	5.2%	1.0%	0.8%	2.4%	1.1%	1.4%		
Two or More Races	2.3%	1.0%	0.6%	0.5%	1.0%	0.7%		

SOURCE: American Community Survey 2017

- Rankin County is predominantly white (about 75.2%), Hinds County is predominantly African American (71.1%), and Madison County has the highest degree of racial mix (African American, approximately 40%, white approximately 55%).
- The service area has a much higher African American population than the national average and a slightly higher population than the Mississippi average.

### Projection for Populations Born Before 1965

Using the year 1965 as a cutoff (the "Baby Boomer" generation) is a method to assess the future needs and quality/length of life of senior populations. The service area will see a larger decline in Baby Boomer populations (-9.8%) than the National (-5.2%) and Mississippi (-8.4%) averages.

Projections for Populations Born Before 1965							
Measure	United States	Mississippi	Hinds Co.	Madison Co.	Rankin Co.	Service Area	
Population Born Before 1965 (2018)	92,871,808	850,999	64,671	27,799	41,950	44,806	
Population Born Before 1965 (2023)	88,004,583	779,970	53,631	27,432	37,281	39,448	
% Change 2018-2023	-5.2%	-8.4%	-17.1%	-1.3%	-11.1%	-9.8%	

SOURCE: ESRI Data 2018, American Community Survey, 2017

- Projections show populations falling for those born before 1965 by almost 10%.
- Hinds County will see the sharpest decrease in populations born before 1965 (17.1%), and Madison will see almost no decrease at all (1.3%).



## Social and Physical Environment

**EDUCATIONAL ATTAINMENT** Educational attainment is highly correlated to income and health needs. Typically, those with more advanced education and higher household incomes tend to exhibit healthier lifestyles and lower health service needs. In St. Dominic's service area, there is an educationally diverse population.

Educational Attainment							
Measure	United States	Mississippi	Hinds Co.	Madison Co.	Rankin Co.	Service Area	
No High School Diploma	a 12.3%	15.5%	12.6%	8.7%	9.1%	10.7%	
High School Graduate (includes equiv.)	87.7%	84.5%	87.4%	91.3%	90.9%	89.3%	
Some College No Degree	59.8%	53.1%	49.4%	36.3%	50.0%	48.8%	
Associate's Degree	8.5%	9.2%	8.6%	7.7%	10.0%	8.8%	
Bachelor's Degree	19.6%	13.7%	17.0%	27.1%	19.6%	19.9%	
Graduate or Professional Degree	12.2%	8.4%	12.4%	20.2%	11.2%	13.7%	

SOURCE: ESRI Data, 2018

- Hinds County has the lowest Bachelor's Degree attainment in the service area (17.0%) but still has higher Bachelor's Degree achievement than the Mississippi average (13.7%).
- The overall service area attainment of both High School Diploma (89.3%) and Bachelor's Degree (19.9%) is slightly higher than the national average.
- One out of every two residents (50.0%) in Rankin County have at least some college experience.
- Madison County has the highest Graduate or Professional degree attainment in the service area (20.2%).



Educational Attai	inment by Ethn	icity				
Measure	United States	Mississippi	Hinds Co.	Madison Co.	Rankin Co.	Service Area
High School Graduate (includes equiv.)						
% White	89.9%	87.3%	93.6%	95.6%	92.0%	93.7%
% African American	85.9%	80.0%	83.0%	85.1%	83.9%	84.0%
% Hispanic or Latino	68.7%	67.8%	-	-	-	-
% Asian	86.9%	80.7%	-	-	-	-
Bachelor's Degree or Higher						
% White	35.8%	25.4%	43.5%	59.0%	32.4%	45.0%
% African American	21.4%	15.3%	21.6%	31.8%	12.0%	21.8%
% Hispanic or Latino	16.0%	17.9%	-	-	-	-
% Asian	53.8%	35.1%	-	-	-	-

SOURCE: ESRI Data, 2018

- White students average a higher High School graduation rate (93.7%) in the service area than do African American students (84.0%).
- Almost half of white students in the service area receive Bachelor's Degrees (45.0%) where less than one quarter of African American students do (21.8%).

### Household Income

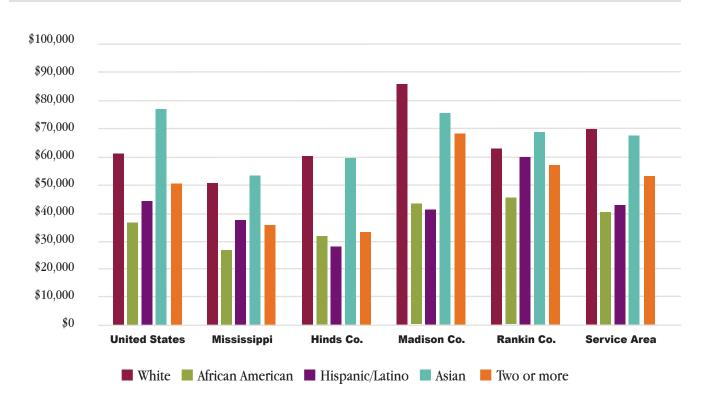
One of the biggest challenges facing the region is economic stress – the median income ranges from \$38,773 in Hinds County to \$65,924 in Madison County. For comparison, the U.S. median household income is \$55,332.

Median Household Income							
United States	Mississippi	Hinds Co.	Madison Co.	Rankin Co.	Service Area		
\$55,322	\$40,528	\$38,773	\$65,924	\$59,370	\$50,810		
\$61,018	\$50,525	\$60,495	\$86,049	\$62,891	\$69,811		
\$36,651	\$27,174	\$32,224	\$43,416	\$45,390	\$40,343		
\$44,254	\$37,891	\$28,077	\$41,016	\$60,250	\$43,114		
\$76,667	\$53,833	\$60,093	\$75,787	\$68,801	\$68,227		
\$50,513	\$35,956	\$33,819	\$68,750	\$57,132	\$53,233		
	\$55,322 \$61,018 \$36,651 \$44,254 \$76,667	United States         Mississippi           \$55,322         \$40,528           \$61,018         \$50,525           \$36,651         \$27,174           \$44,254         \$37,891           \$76,667         \$53,833	United States         Mississippi         Hinds Co.           \$55,322         \$40,528         \$38,773           \$61,018         \$50,525         \$60,495           \$36,651         \$27,174         \$32,224           \$44,254         \$37,891         \$28,077           \$76,667         \$53,833         \$60,093	United States         Mississippi         Hinds Co.         Madison Co.           \$55,322         \$40,528         \$38,773         \$65,924           \$61,018         \$50,525         \$60,495         \$86,049           \$36,651         \$27,174         \$32,224         \$43,416           \$44,254         \$37,891         \$28,077         \$41,016           \$76,667         \$53,833         \$60,093         \$75,787	United States         Mississippi         Hinds Co.         Madison Co.         Rankin Co.           \$55,322         \$40,528         \$38,773         \$65,924         \$59,370           \$61,018         \$50,525         \$60,495         \$86,049         \$62,891           \$36,651         \$27,174         \$32,224         \$43,416         \$45,390           \$44,254         \$37,891         \$28,077         \$41,016         \$60,250           \$76,667         \$53,833         \$60,093         \$75,787         \$68,801		

SOURCE: American Community Survey, 2017

- There is a large income disparity between racial groups. On average, African American households earn approximately 40% less than the amount earned in white households.
- Madison County is the highest earning on average in the service area.
- Rankin County is where the highest median income for African American Households occurs (\$45,390).





The population is highly diverse along racial characteristics - reflecting the rich cultural qualities and demographic variations of the region. Given the differences, analysis of the needs (and development of programs to address the needs) may benefit from consideration of cultural nuances.



Percent Living in Poverty							
Measure	United States	Mississippi	Hinds Co.	Madison Co.	Rankin Co.	Service Area	
Living in Poverty	11.0%	17.4%	19.9%	9.3%	6.4%	11.9%	
White	12.4%	14.1%	11.3%	4.6%	8.2%	8.1%	
African American	26.2%	35.0%	28.9%	13.3%	28.9%	22.4%	
Hispanic or Latino	23.4%	30.5%	35.4%	32.0%	16.5%	27.4%	
Asian	12.3%	14.0%	21.0%	6.5%	6.0%	11.0%	
Two or More Races	19.3%	29.0%	32.7%	20.5%	15.6%	23.4%	

SOURCE: Community Commons, 2017 https://engagementnetwork.org/assessment/

- Hinds County has a percentage of the population living in poverty that is more than twice that of Madison and Rankin Counties and exceeds the state-wide level. Such severe poverty is indicative of high levels of other social needs such as housing, food, transportation and employment that may impact health outcomes and other needs of the population.
- African American poverty rates are far higher than that of whites. For example, in Madison County, nearly three times as many African Americans live in poverty as do whites. There are large (though not as large) differences in Rankin and Hinds Counties.

### Disability Status

Disability rates have a direct correlation to health care service use. Nearly one in 12 Hinds and Rankin County residents has a known disability—below the Mississippi state average (16.4%) but above the U.S. average. There is not a significant difference between disability measures by United States and service area averages.

Living with Disability							
Measure	United States	Mississippi	Hinds Co.	Madison Co.	Rankin Co.	Service Area	
Any type of Disability	12.5%	16.4%	12.5%	10.4%	13.7%	12.2%	
Hearing Disability	3.5%	4.1%	2.2%	2.7%	3.5%	2.8%	
Vision Disability	2.3%	3.4%	2.3%	1.9%	2.7%	2.3%	
Cognitive Disability	5.0%	6.8%	5.2%	3.9%	6.2%	5.1%	
Ambulatory Disability	7.0%	10.2%	7.9%	6.3%	8.0%	7.4%	
Self-care Disability	2.7%	3.7%	3.0%	2.7%	3.1%	2.9%	
Independent Living Disabi	lity 5.8%	8.1%	6.5%	4.9%	5.9%	5.8%	

SOURCE: American Community Survey, 2017

- Rankin County has the highest service area average of people with disability (13.7%).
- The most common disability in the service area is Ambulatory Disability (7.4%,) which is in line with the National (7.0%) and Mississippi (10.2%) averages.

### Health Status Variables

Hinds County has somewhat higher local rates of diabetes, HIV, infant mortality and food insecurity than many other counties and Mississippi overall. The table below shows key related statistics for service area counties, as well as several others in the region. All "rate" measures indicate the number of occurrences per 100,000 people.

Health Status Profile and Disease Burden							
Measure	United States	Mississippi	Hinds Co.	Madison Co.	Rankin Co.	Service Area	
Diabetic <sup>5</sup>	9.2%	12.7%	12.1%	9.7%	10.6%	11.2%	
<b>Total Deaths</b>							
Infant Mortality Rate <sup>6</sup>	6.5	10.1	11.3	7.6	7.4	9.5	
Food Environment Inde	ex –						
Low Food Access	22.4%	25.8%	29.6%	25.4%	29.3%	28.7%	
Drug Poisoning Deaths <sup>7</sup>	7 15.6	11.5	5.0	6.6	12.5	7.6	

SOURCE: Community Commons, 2017 https://engagementnetwork.org/ assessment/?REPORT=%7B%22indicator%22%3A%5B0%2C1%2C2%2C3%2C4%2C5%2C

- The service area averages a higher rate of low food access (28.7%) than the Mississippi average (25.8%) and the national average (22.4%).
- Rankin county has the highest rate of drug poisoning deaths in the service area (12.5). Hinds (5.0) and Madison (6.6) are much lower. All three counties are well below the national average (15.6).
- The service area averages a higher infant mortality rate (9.5) than the national average (6.5).

Health Outcomes								
Measure	United States	Mississippi	Hinds Co.	Madison Co.	Rankin Co.	Service Area		
Premature Death <sup>8</sup>	7,222	11,893	10,389	7,498	6,994	8,632		
Poor or Fair Health		22%	22%	16%	15%	18%		
Poor Physical Health D	ays	4.4	4.1	3.4	3.3	3.6		
Poor Mental Health Da	ys	4.4	4.2	3.5	3.4	3.7		
Low Birth Weight	8.2%	12.1%	15.8%	11.5%	10.4%	13.5%		

SOURCE: Community Commons, 2017 https://engagementnetwork.org/assessment/ County Health Rankings, 2017 http://www.countyhealthrankings.org/app/mississippi/2018/compare/snapshot?counties=28\_049%2B28\_089%2B28\_121

- Low birth weight is an issue in the service area (13.5%) when compared with the state and national averages (12.1%, 8.2% respectively).
- Less people report poor physical health days in the service area than the state average.
- The county with the highest reported poor physical health days is Hinds County.

<sup>&</sup>lt;sup>5</sup>Age-adjusted

<sup>&</sup>lt;sup>6</sup> Per 1,000 births

<sup>&</sup>lt;sup>7</sup>Rate per 100,000 population

<sup>&</sup>lt;sup>8</sup> Years of potential life lost, rate per 100,000 population

Health Behaviors								
Measure	United States	Mississippi	Hinds Co.	Madison Co.	Rankin Co.	Service Area		
Adult Smoking <sup>9</sup>	18.1%	23.4%	21.0%	13.3%	20.1%	19.2%		
Adult Obesity	27.5%	35.3%	34.7%	28.4%	31.5%	32.4%		
Food Environment Inc	lex –							
Low Food Access	22.4%	25.8%	29.6%	25.4%	29.3%	28.7%		
Physical Inactivity	21.8%	31.3%	31.4%	26.9%	28.1%	29.5%		
Access to Exercise Opportunities		58%	73%	87%	71%	77%		
Excessive Drinking	16.9%	11.9%	13.3%	15.3%	13.2%	13.7%		
Alcohol Impaired								
Driving Deaths <sup>10</sup>		23%	18%	30%	23%	24%		
Teen Births <sup>11</sup>	36.6	59.4	54.8	36.8	44.4	48.9		

SOURCE: County Health Rankings, http://www.countyhealthrankings.org/ Community Commons, 2017 https://engagementnetwork.org/ assessment/?REPORT

- Binge/excessive drinking is higher in the service area (13.7%) than the Mississippi average (11.9%), but both the service area and Mississippi averages are lower than the national average (16.9%).
- Teen births in the service area are low (48.9) compared with the Mississippi average (59.4) but higher than the national average (36.6).
- Obesity is slightly lower in the service area (32.4%) than the Mississippi average (35.3%) but higher than the national average (27.5%).



<sup>&</sup>lt;sup>9</sup> Age-adjusted

<sup>&</sup>lt;sup>10</sup> Percentage of driving deaths involving alcohol

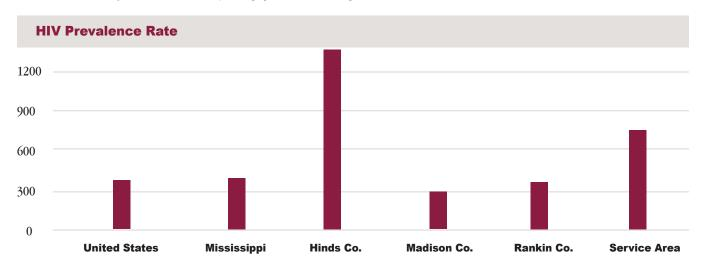
<sup>&</sup>lt;sup>11</sup> Rate per 100,000 population

### Sexually Transmitted Infections

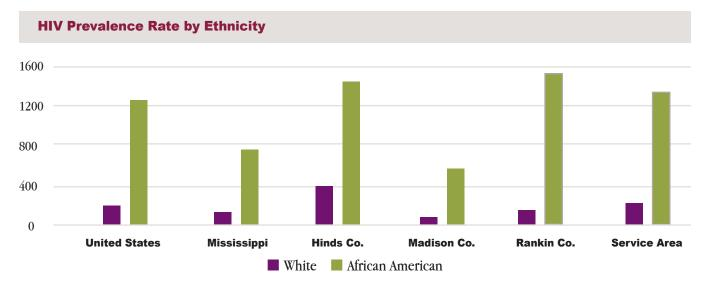
Sexually transmitted infections, especially HIV are very high in the service area, especially in Hinds County. These numbers show potential needs for education and prevention programs, as well as increased services for individuals who are HIV positive.

STI Measures						
Measure	United States	Mississippi	Hinds Co.	Madison Co.	Rankin Co.	Service Area
Sexually Transmitted Infections <sup>12</sup>	497.3	672.1	1,173.8	511.3	342.9	785.4
HIV Prevalence <sup>13</sup>	362.3	374.0	1,175.3	290.0	364.3	746.2

SOURCE: Community Commons, 2017 https://engagementnetwork.org/assessment/?REPORT



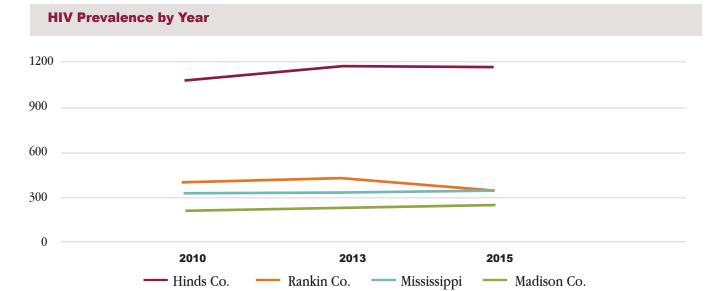
• HIV prevalence is much higher in Hinds County than the US, Mississippi or service area average. Hinds' number (1,175) is so high it skews the service area average, even though Madison (290) and Rankin (364.3) rank lower than the Mississippi average.



• African Americans are much more likely than whites to contract HIV.

<sup>&</sup>lt;sup>12</sup> Number of newly diagnosed chlamydia cases per 100,000 population

<sup>&</sup>lt;sup>13</sup> Rate per 100,000 population



• Hinds County shows a slight uptick in prevalence since 2010. The other counties in the service areas show stable or falling rates.

### Leading Causes of Death

The deaths that occur in the St. Dominic's service area mirror causes of death reported statewide; heart disease and cancer are the most common causes.

Leading Causes of Death <sup>14</sup>							
Combined Service Area	White	African American	Total	Percent change rates 2010-2016			
Cancer	161.7	199.5	177.6	-7.9%			
Diabetes	19.6	38.9	26.6	-6.3%			
COPD/Emphysema	55.5	28.7	48.6	+8.7%			
Influenza	16.0	18.1	15.2	-18.2%			
Cerebrovascular Disease	41.0	41.9	41.0	-11.6%			
Septicemia	16.2	19.3	19.1	-8.1%			
Kidney Disease	10.7	30.4	18.0	-12.2%			
Alzheimer's Disease	45.6	37.2	42.5	+101.4%			

SOURCE: Mississippi State Department of Health, Mississippi Statistically Automated Health Resource System, http://mstahrs.msdh.ms.gov/ table/morttable2.php, 2018

- Cancer is the leading cause of death in the service area (177.6).
- Influenza deaths have declined most since 2010 (-18.2%)
- Deaths related to Alzheimer's disease have increased dramatically (+101.4%).

<sup>&</sup>lt;sup>14</sup> Rate per 100,000 population

### Access to Care

<b>Provider Concentrations</b>					
Measure	Mississippi	Hinds Co.	Madison Co.	Rankin Co.	Service Area
Primary Care Physicians	1,880:1	1,340:0	750:1	1,480:1	1,190:1
Dentists	2,190:1	1,060:1	1,440:1	1,600:1	1,367:1
Mental Health Providers	760:1	430:1	800:1	910:1	713:1

SOURCE: County Health Rankings, 2018 http://www.countyhealthrankings.org/app/mississippi/2018/compare/snapshot?counties=28\_049%2B28\_089%2B28\_121

- Madison County has a much higher concentration of Primary Care Physicians (750:1) than Hinds (1,340:1) and Rankin (1,480:1) counties.
- The service area has a more robust presence of mental health providers (713:1) than the national average (760:1).

Health Insurance					
Measure	Mississippi	Hinds Co.	Madison Co.	Rankin Co.	Service Area
Percent Uninsured (2015)	21%	20%	15%	16%	17%
Percent Uninsured (2018)	15%	13%	11%	11%	12%

SOURCE: County Health Rankings, 2018 http://www.countyhealthrankings.org/app/mississippi/2018/compare/snapshot?counties=28\_049%2B28\_089%2B28\_121

• The service area has less uninsured residents today (12%) than it did in 2015 (17%).

Transportation					
Measure	Mississippi	Hinds Co.	Madison Co.	Rankin Co.	Service Area
Driving Alone to Work	85%	85%	88%	87%	87%
Long Commute Driving Alone	31%	29%	26%	40%	32%

SOURCE: County Health Rankings, 2018 http://www.countyhealthrankings.org/app/mississippi/2018/compare/snapshot?counties=28\_049%2B28\_089%2B28\_121

• Residents of Rankin County have, on average, longer commute times driving alone (40%)

### **Brief Health Status Summary**

- The overall health of residents in the primary service area of St. Dominic's is reflective of the demographics and socio-economic disparities of the larger region with high rates of cardiovascular, sexually transmitted infections, diabetes and cancer.
- The area has a high level of obesity and inactivity.
- Access to physicians and dental providers is relatively good.
- Reports of poor health and sick days are a bit lower than statewide rates.
- Due to its number of hospice facilities, Madison County experiences a more than double age adjusted rate of death from cancer than other surrounding counties and statewide rates.

### Service Access and Utilization

### **Principal Diagnosis Groupings of St. Dominic's Patients**

### St. Dominic's Patient Counts (2017)

### As Reported to MHA -- Grouped by Principal Diagnosis CCS Grouping

Principal Diagnosis CCS Grouping	Patients
Diseases of the musculoskeletal system and connective tissue	22,826
Symptoms; signs; and ill-defined conditions and factors influencing health status	21,225
Diseases of the circulatory system	20,362
Neoplasms	13,937
Injury and poisoning	11,301
Diseases of the respiratory system	10,450
Diseases of the digestive system	10,201
Diseases of the nervous system and sense organs	9,699
Diseases of the genitourinary system	7,761
Mental Illness	5,655
Endocrine; nutritional; and metabolic diseases and immunity disorders	4,615
Complications of pregnancy; childbirth; and the puerperium	4,156
Diseases of the skin and subcutaneous tissue	3,611
Infectious and parasitic diseases	2,150
Certain conditions originating in the perinatal period	1,831
Diseases of the blood and blood-forming organs	1,418
Congenital anomalies	328

### St. Dominic's Patient Counts (2017)

### As Reported to MHA -- Grouped by Principal Diagnosis CCS Grouping

Principal Diagnosis CCS Groupings - With Most Common Diagnosis Details	Patients
Diseases of the musculoskeletal system and connective tissue	22,826
Spondylosis; intervertebral disc disorders; other back problems	9,567
Other connective tissue disease	4,787
Other non-traumatic joint disorders	3,146
Symptoms; signs; and ill-defined conditions and factors influencing health status	21,225
Other screening for suspected conditions (not mental disorders or infectious disease)	8,842
Abdominal pain	4,290
Medical examination/evaluation	2,814
Diseases of the circulatory system	20,362
Nonspecific chest pain	4,210
Coronary atherosclerosis and other heart disease	2,121
Hypertension with complications and secondary hypertension	1,994
Acute cerebrovascular disease	1,882
Neoplasms	13,937
Maintenance chemotherapy; radiotherapy	3,107
Cancer of breast	2,526
Cancer of bronchus; lung	1,129
Cancer of prostate	1,055
Injury and poisoning	11,301
Complication of device; implant or graft	2,095
Sprains and strains	1,444
Complications of surgical procedures or medical care	1,322
Diseases of the respiratory system	10,450
Other lower respiratory disease	3,234
Other upper respiratory infections	1.835
Chronic obstructive pulmonary disease and bronchiectasis	1,243
Diseases of the digestive system	10,201
Other gastrointestinal disorders	2,141
Abdominal hernia	956
Appendicitis and other appendiceal conditions	194
Diseases of the nervous system and sense organs	9,699
Other nervous system disorders	2,834
Headache; including migraine	2,621
Multiple sclerosis	1,158

# Qualitative and Quantitative Primary Data Collection



### QUALITATIVE INTERVIEWS AND DISCUSSION GROUPS Qualitative and

quantitative data collection are the core of the research portions of the needs assessment. The secondary data research provides a framework with which to build a better understanding of the community. However, the qualitative and quantitative primary research techniques provided insight and color that illuminate the unique aspects of Community Needs in St. Dominic's service area.

Crescendo conducted a series of focus group discussions and individual interviews with community members and stakeholders. The purpose of these discussions was to solicit consumers' and stakeholders' opinions, feelings and expectations regarding the following:

Descriptions of what it means to be a healthy community:

- The current availability and access to health services in the area; and
- Community health needs in four broad categories: Social and Physical Environment Services, Disease Management and General Health Care, Mental Health and Substance Use Disorders, and Risk Prevention / Wellness / Staying Healthy.

The process engaged over 50 community members. Over the series of discussions a clear outline of community members' issues and top needs emerged - many supported by insightful observations.

### Community Strengths

At the start of the discussions, participants were asked what they enjoy about the area. In many discussions there was clearly a sense of pride about the area. The things people enjoy about the area include:

- Family in the area
- Quiet and the pace is a little slower
- Low cost of living with both a small town and big town feel
- Easy to access other areas nearby
- Living in harmony
- Low crime rate
- Getting to know your neighbors and involvement in the community

Those who live in St. Catherine's Village also appreciate:

- The socializing and a good community of friends
- Support people and a sense of security
- Health needs that are well met
- Available health care resources

### **Vulnerable Populations**

Health crises make us all vulnerable. The ability to withstand crisis is based on the personal, familial and community resources available to us to withstand those crises. The common features of the groups mentioned as being "most vulnerable" are that they have stretched financial, intellectual, time and/or energy resources.

As noted earlier, there is a body of evidence that suggests populations at risk often experience higher rates of chronic illness, poorer health and less stability in the community. Community members were asked "What groups of people are especially vulnerable to poor health and/or underserved from your perspective?" Despite the wide socio-economic range across the groups, and some unsupported opinions described as fact1 there was great unanimity in regard to those in the community who are the most vulnerable or at-risk for poor health status.

- Groups without access to affordable care, e.g. people who make too much to qualify for publicly funded programs but can't afford health insurance
- People with mental health disabilities, especially those who don't have an advocate
- Family members and/or caregivers of those with special needs
- People experiencing homelessness
- Seniors living in isolation without transportation
- Substance abuse patients who come into the ER who don't have after or ongoing care
- Undocumented immigrants, students

### Themes and Areas of Consensus Among Discussion Groups

The qualitative discussion groups were held with a diverse group of community stakeholders to gain additional perspectives on key topics.

<sup>&</sup>lt;sup>1</sup>For example, there is a high incidence of TB among undocumented immigrants.



A total of five discussion groups were conducted with a combination of residents, organization leaders, younger people and seniors. Group discussions lasted from one hour to an hour and a half based on group attendance, participation and general discussion quality. The discussions used a formal interview guide and participants included:

- Community members recruited at random
- St. Catherine's Village residents
- Patient Advisory members
- New Directions members
- Board members and St. Dominic's staff

A discussion guide developed with the St. Dominic's team was used to pace the discussions. (See the guide in the Appendix.)

The groups provided an opportunity to discuss areas of difference in an open environment. In the words of social researcher Brene Brown: "Connection is the energy that is created between people when they feel seen, heard, and valued; when they can give and receive without judgment.2"

These groups had energy! In some cases, the themes, conclusions and suggestions between the focus discussions overlap. For example, homelessness was mentioned in several ways at different levels. The participants also suggest there are system-level access challenges, as well as program-level challenges, all of which impact community members.

### Initial Top Needs

At the beginning group members were asked: "From your perspective what are the top critical community health-related issues?"

Initially, the top responses across the groups mirrored oneanother and were largely consistent with the quantitative data in the subsequent community survey. The initial top areas of need in rank-order across the groups were:

- Cardio-vascular disease (including hypertension)
- Mental health and substance use disorders
- Diabetes and obesity
- Staffing shortages
- Stroke and neurology (including dementia disorders)

<sup>&</sup>lt;sup>2</sup>http://www.oprah.com/spirit/brene-brown-interviewed-by-oprah-daring-greatly/2

### Personal "Top Three" Overall

At the end of the discussion after listening to one another and sharing their own perspectives, the participants were asked: "If you had to choose three issues among the issues that you mentioned, which of these do you feel need additional focus or attention by the whole community?"

Although there were a number of issues that were individually important (e.g. gun control, convenient services) there were several issues that were mentioned multiple times across multiple groups. They can be clustered as follows.

### Access to and affordability of care

- Lack of access is largely an economic and insurance issue
- Lack of health and/or job-ready education is a contributing factor

### **Education**

- About personal health and wellness
- Job-readiness
- Self-reliance; personal responsibility

### Mental health and substance abuse disorders

- Depression and mental illness
- Substance use patients who come into the ER who don't have after or ongoing care

### **Lifestyle-related conditions**

- Heart disease
- Diabetes and metabolic syndrome
- HIV

### Consensus Challenges Overall

Some of these topics and others generated spirited conversation. The following highlights community health need challenges from both consumers and community partners that were identified during the research. In each case, the topic includes several points that support each theme, as well as interview quotations (de-identified) that illuminate respondents' perspectives. They are presented in alphabetical order.

### **Access and Emergency Department Utilization Issues**

There was much discussion about access and/or the lack of services based upon one's insurance status. Some residents seemed overwhelmed by the logistics of navigating the multiple steps required to obtain care, especially in cases where there is no insurance coverage. Access and emergency department utilization continue to be linked due to efforts to change the Affordable Care Act. Some define access as getting in to see the doctor and some defined it as amount of time spent with the doctor. There is clearly a great difference in access-to-care experiences and the quality of providers based upon one's insurance status. Those on Medicare had the most positive things to say, yet several noted the difficulty of finding psychiatric, neurological and/or dementia specialists.

- "I had to take a doctor with availability rather than the one I wanted to see because it took so long."
- "Access in terms of insurance needs can be difficult."
- "For people without insurance it is pretty much their only resort to go to the ER."
- "I have no insurance because I make too much to qualify [for Medicaid] and my employer does not provide insurance so I use the ER."
- "It is frustrating because you have to get a referral to go to certain places."
- "Some use the ER so they can get a work excuse."
- "I have a great doctor; it was easy because I have two insurances; and I could get right in. She stays with me as long as needed."

### **Affordability, Cost and Quality**

Cost and quality also remain linked in the minds of consumers (despite many well-documented examples to the contrary). The role of money in the system and its ability to undermine providers' motivations was a theme among many participants. When one person in the first group said, "It seems to be more about the money than about care," most in the room nodded their heads in agreement.

- "I am disappointed with the services available."
- "I go to [another local hospital], and it seems to have gotten worse, the doctors and nurses don't seem to care anymore."
- "They don't seem to care about people, it's about money."
- "The cost of prescriptions is hard, especially for those on fixed incomes."

### **Education and Support for Families** and Caregivers

Although public health or health education was not mentioned specifically as a top need in any category, comments about the need for more education cut across all categories, especially the "social and physical environment" and "medical and disease management." The general consensus was that people do not know about access and availability of health education and wellness services - except among those who have a generally closer relationship to St. Dominic's and St. Catherine's Village.

- "Education so that people do more for themselves."
- "Alzheimer's and dementia support groups."
- "Lack of education about services available as well as about health care in general to be able to be an advocate for vourself or others."
- Education of how to deal with diseases
- Education about different names of medications
- "We are looking for the medical community to guide us and help us understand our options."
- "Without a good education, it's hard to get a good job and without a good job it is hard to have access to good health care."
- "Seniors without transportation are one of the most vulnerable groups."
- "Family members and caregivers for people with dementia or special needs can really use support."

### **Food**

Lack of healthy food and good nutrition was a topic. For some this is a product of social isolation and poverty. For nearly all participants a poor diet is seen as a contributory factor leading to poor health, especially diabetes and heart disease. The link between this fundamental need and obesity was mentioned. To further contextualize the issue, food insecurity in the service area has risen from 20% to 29% since 2010.

- · "Lack of healthy food supplements and those who could advise on it is a need."
- "Weight control and balanced diet"

### **Homelessness**

The challenge of homelessness was mentioned in all but one of the focus groups. Homelessness, "especially among the mentally ill", was named by several as the biggest issue that fits in the category of social and physical environment. One participant used her "magic wand" to end homelessness. There was modest awareness of groups addressing the issue.

"Sister Trinita's clinic serves the homeless populations in downtown Jackson."

### **Lifestyle-Related Conditions**

Of the over 500 individual comments logged in the qualitative interviews, the most often mentioned are lifestyle related diseases or chronic conditions such as heart disease (10), high blood pressure (5), obesity (8), diabetes (8) and HIV (7).

- "Jackson and the State of Mississippi have been cited among the highest amount of HIV in the nation."3
- "Sex education programs at school should discuss HIV and how to avoid it."

Participants also frequently mentioned wellness and chronic, lifestyle-related conditions when asked "what is the one thing you would change."

- "Move wellness ahead of cure"
- Diabetes
- Hypertension
- Personal responsibility

### **Mental Health and Substance Use Disorders**

Mental Health and Substance Use Disorders was a topic area that was probed in some detail. About half of the people in one group said they have family with mental health issues. For many, it is linked to access and affordability. As one participant noted, "If you don't have insurance it is very difficult to get help with substance abuse."

For many there is still a stigma, and people don't know how to deal with it. For some simply taking medication on a regular basis - especially when the person is feeling well - is a challenge.

When asked about the top needs in this area, the issues included:

- Depression
- Post-traumatic stress disorder
- Not enough child psychologists
- Overprescribing for ADHD
- Drug overdoses
- Opioid addiction
- Schizophrenia
- Bipolar diseases

<sup>&</sup>lt;sup>3</sup>This is accurate. See the section on HIV.

### QUANTITATIVE COMMUNITY TELEPHONE SURVEY A randomized large

sample (n=300) telephone survey was conducted among adults (age 18+) in the primary service area. The survey included equal representation of all three counties, and proportional representation of African Americans and other racial groups, as well as a diverse mix of economic strata and educational attainment levels. Sample design details are listed below.

### Total Sample

300 total respondents who had a primary residence in St. Dominic Hospital's PSA (Hinds, Rankin and Madison Counties) – the sample sizes reflecting differing populations by county. The sample size yields a total margin of error +/- 5.65%, at the 95% confidence interval.

### Survey Instrument

The questionnaire included 26 closed-ended, need-specific evaluation questions; open-ended questions; and demographic questions. Research suggests that individuals sharing many of the demographic characteristics of the target population may provide socially desirable responses and thus compromise the validity of the items. Special care was exercised to minimize the amount of this non-sampling error by a careful assessment design effects (e.g., question order, question wording, response alternatives).

### Telephone Data Collection

Trained telephone interviewers conducted interviews. Crescendo provided training in using the survey instrument and randomly audited surveys as they were conducted to ensure quality. The telephone interviewing procedures included:

 Random digit dialing techniques were employed to reach area households with telephones and cell phones, including those with unlisted or unpublished numbers. Interviews were completed with an adult over age 18.  Up to three callbacks were made to complete an interview before substituting another name.

### Respondent profiles (N=300)

Community Survey Income and Poverty Profile					
Household Income Range	Percent of Respondents				
Less than \$25,000	25.0				
\$25,000 to \$50,000	36.6				
\$50,000 to \$75,999	22.3				
\$75,000 to \$100,000	7.1				
\$100,000 or more	8.9				

More than three of five (61.6%) have household income under \$50,000; one in four (25%) have income under \$25,000 per year.

- Approximately one in six respondents has income over \$75,000 per year. Given that health system users tend to be more concentrated among lower income groups, the data segmentation provides insight to needs among higher-need communities.
- The racial composition of the survey respondents skews toward African Americans.

### **Community Survey Race Characteristics**

Race	Number of Respondents	Percent of Respondents
White	90	30.1
African American / Black	188	62.9
Hispanic	5	1.7
Other	17	5.3
Total	300	100.0

### Consumer Health Behaviors

Most respondents (76.0%) indicate that they use a family doctor, health center or clinic for routine care; one of eight (12.3%) use the emergency room or walk-in urgent care.

Do you have a family doctor, or a place where you go for care?					
	Frequency	Percent			
Yes, family doctor, family health center, or clinic	228	76.0			
Yes, emergency room, or walk-in urgent care	37	12.3			
No	34	11.3			
Total	299	99.7			
Other	1	.3			
Total	300	100.0			

People choose health care providers and monitor their own health in highly diverse ways. Of all sources listed, "A physician or other health care worker" is the most commonly identified source. Although multiple responses were allowed during the survey, most people selected only one source — suggesting that many people have only one primary source of information.

# What sources do you normally use to find out about healthcare providers, hospitals, your own health or to monitor your own health?

	Frequency	Percent
Social media	42	12.1%
A hospital's website	37	10.7%
A physicians website	22	6.4%
Medical websites such as WebMD or Mayo Clinic	42	12.1%
A patient portal	6	1.7%
Healthcare.gov	23	6.6%
Healthcare rating sites like HealthGrades or US News & World Report	3	0.9%
A fitness tracker website like Fitbit or My Fitness Pal	6	1.7%
Newspaper	7	2.0%
Television	30	8.7%
A physician or other healthcare worker	86	24.9%
Magazine	3	0.9%
Friends and relatives	39	11.3%
Total	347	
Other	21	
Total		368

### **Health Issues Needing More Focus**

As part of the survey, community members were read a list of health issues and asked to rate, "Which of the following do you feel need more focus by the community?" using a scale of 1 to 3 --where 1 means that No More Focus is needed, 2 is Somewhat More Focus Needed, and, 3 is Much More Focus Needed. The results were then analyzed and evaluated in total and by demographic groupings.

### **Cross Tabulation of Identified Community Needs and Age and Race/Ethnicity Much More Focus Needed**

	% within Age Group					What is your race			
	Under 25	25 to 34	34 to 44	45 to 54	55 to 64	65 and older	Total	African American	Caucasiar
Transportation services for people needing to go to doctor's appointments or the hospital	58.3%	43.5%	70,7%	65.2%	71.9%	54.3%	62.2%	66.7%	50.0%
Secure sources for affordable, nutritious food	66.7%	39.1%	51.7%	46.4%	64.9%	47.8%	51.0%	57.2%	37.2%
Affordable Quality Child Care	83.3%	47.8%	67.2%	53.6%	73.7%	41.3%	58.7%	63.9%	44.2%
Transportation	16.7%	30.4%	41.4%	53.6%	56.1%	37.0%	43.8%	51.7%	27.9%
Homelessness	91.7%	73.9%	82.8%	73.9%	70.2%	63.0%	74.0%	78.9%	62.8%
Job Readiness	50.0%	50.0%	603%	65.2%	63.2%	58.7\$	59.7%	66.7%	47.7%
Primary Care Services	58.3%	37.0%	51.7%	58.0%	63.2%	54.3%	53.8%	58.9%	41.9%
Emergency Care and Trauma Services	58.3%	30.4%	48.3%	43.5%	57.9%	47.8%	46.5%	52.8%	33.7%
Specialty Services	41.7%	39.1%	44.8%	50.7%	43.9%	45.7%	45.1%	50.0%	36.0%
Long Term Care or Dementia Care	66.7%	41.3%	55.2%	62.3%	75.4%	65.2%	60.8%	60.6%	58.1%
Affordable healthcare services for people or families with low income	100.0%	76.1%	79.3%	81.2%	87.7%	76.1%	81.3%	83.3%	76.7%
Prescription Assistance	50.0%	43.5%	62.1%	69.6%	70.2%	58.7%	61.5%	63.9%	53.5%
Counseling services for Depression or Anxiety	75.0%	43.5%	70.7%	71.0%	77.2%	67.4%	67.4%	68.9%	66.3%
Counseling services for adolescents/children	50.0%	45.7%	75.9%	66.7%	75.4%	67.4%	66.3%	66.7%	65.1%
Early intervention for Substance use disorders	75.0%	56.5%	70.7%	66.7%	70.2%	63.0%	66.3%	70.6%	59.3%
MAT for Opioid Addiction	75.0%	54.3%	70.7%	75.4%	66.7%	58.7%	66.7%	65.6%	69.8%
Post-Addictions Treatment Support Programs	66.7%	60.9%	63.8%	65.2%	64.9%	63.0%	63.9%	61.7%	67.4%
Crisis Care Programs for mental health	75.0%	56.5%	77.6%	81.2%	75.4%	69.6%	73.3%	75.0%	68.6%
Programs for Diabetes and/or Obesity	83.3%	47.8%	69.0%	66.7%	68.4%	54.3%	63.2%	66.7%	58.1%
Caring for aging parents and resources to help	75.0%	39.1%	63.8%	59.4%	77.2%	65.2%	62.2%	66.7%	53.5%
Parenting Classes	50.0%	28.3%	53.4%	53.6%	66.7%	43.5%	50.3%	55.6%	37.2%
HIV AIDS Testing	83.3%	76.1%	81.0%	53.6%	66.7%	56.5%	67.0%	71.1%	55.8%
Heart Health or Cardiovascular Health	83.3%	41.3%	62.1%	56.5%	64.9%	56.5%	58.0%	64.4%	46.5%
Total	12	46	5	869	57	46	288	180	86

Percentage and totals are based on respondents.

## **Telephone Survey Ranking Results**

## By Domain

Domain	Health Issue Needing More Focus	Ranking
Access to Affordable Health ca	are	
Affordable health care serv	vices for people or families with low income	1
Homelessness		2
Prescription assistance		13
Primary care services		18
Lifestyle-related Conditions		
HIV AIDS testing		5
Programs for diabetes and	or obesity	10
Heart health or cardiovaso	ular health	17
Mental Health and Substance	Abuse	
Crisis care programs for m	nental health	3
Counseling services for de	epression or anxiety	4
MAT for opioid addiction		6
Counseling services for ad	lolescents/children	7
Early intervention for subs	stance use disorders	8
Post-addiction treatment s	upport programs	9
Other Community Health Ser	vices or Needs	
Transportation services for	r people needing to go to doctor's appointments or the hospital	11
Caring for aging parents a	nd resources to help	12
Long term care or dement	ia care	14
Job readiness		15
Affordable quality child ca	re	16
Secure sources for afforda	ble, nutritious food	19
Parenting classes		20
Emergency care and traun	na services	21
Specialty medical services		22

# **Two-phase Needs Prioritization Process**



PHASE 1 PRIORITIZED LIST OF NEEDS Following the secondary research, qualitative interviews and the community rating of over 25 community health issues, an initial prioritized list of needs was created. Development of the initial list involved asking over 325 community and leadership team members: What do you think are the top one or two greatest health issues in the community? An overall prioritized list of needs – the results of the research – is shown below.

#### **Top Health Issues in the Community from Phase 1 of the Prioritization**

Issues	Percent of Community and Leadership Team Members
Drug Abuse	15.7%
Mental Health	12.7%
Affordable care	11.7%
Homelessness	11.7%
Obesity	11.3%
Senior Care	10.3%
Opioids	8.3%
HIV / AIDS	6.7%
Diabetes	6.7%
Heart Disease	6.0%
Transportation	4.7%
Access to care	3.7%

p Team Members
3.3%
3.0%
2.7%
2.7%
2.7%
2.3%
1.7%
1.3%
1.0%
0.7%
0.3%
0.3%



**PHASE 2 PRIORITIZED LIST OF NEEDS** In Phase 2 the top needs were then evaluated to arrive at the key areas of priority emphasis for future years. The process included a meeting where leadership team and community members were asked to evaluate the secondary data results, the qualitative discussion results and the priority needs results from Phase 1.

The resulting prioritized list of community needs fall into three categories: Affordable Health Care, Mental Health and Substance Abuse, and Lifestyle-related Conditions. The breadth of the categories of needs allows St. Dominic's to continue (or possibly expand) successful existing programs and to develop innovative approaches to possibly addressing multiple needs simultaneously. The list of the top need categories and more detailed opportunities for improvement are shown below.

#### **Prioritized Community Needs**

#### Rank Health Need

### 1 Access to Affordable Health care


- Insurance coverage / co-pays / deductible
- Prescription assistance
- People with existing challenges of access to care (e.g., disabilities, low income individuals and families, etc.)
- People requiring behavioral health and medical / physical health care services (i.e., integrated care)
- Seniors especially those with chronic conditions and those with co-morbid behavioral health and medical physical health issues
- Services for families facing homelessness

### **2** Mental Health and Substance Abuse

- MH and SA crisis services for adults
- MH counseling for adults
- Counseling for children and adolescents with mental illness or substance use issues
- Medication Assisted Treatment (MAT) programs
- Community Opioid strategies
- Post addiction support
- Endocarditis in the inpatient setting

#### **3** Lifestyle-related Conditions

- Heart / cardiovascular health
- Diabetes
- Food security (difficulty affording or obtaining food)
- Obesity
- HIV/AIDS and other STDs





**IMPLEMENTATION STRATEGY CONSIDERATIONS** Also, during the final meeting, Leadership Team members (with the guidance and support of Deidra Bell, Executive Vice President and CFO, St. Dominic Health Services) worked collaboratively to build the foundation for Implementation Plan activities. Group members undertook efforts to identify an initial list of activities designed to address high priority need categories and several detailed opportunities for improvement. A summary of potential interventions which may be used to guide Implementation Strategies is listed below.

## Access to Affordable Health care

- Review and potentially modify hours of operation to better meet patient preferences.
- Support community-based health coaching, for example, in collaboration with churches, businesses or other communitylocated entities.
- Develop and execute a pilot project for expanded use of community health workers.

## Lifestyle-related Conditions

Food security was identified as a root cause or correlative factor with several lifestyle-related conditions, as well as mental health issues. As such, it is included in this area

- Develop community outreach programs designed to engage at-risk populations in order to educate the community on healthy eating and food security.
- Expand use of community health workers and care coordinators in order to identify needs among higher-risk communities (e.g., HIV/AIDS patients, people at-risk for contracting HIV/AIDS, chronic disease sufferers and others) and connecting them with services and/or information.


- Highly economically depressed areas don't provide larger supermarkets, they have small community stores that don't provide fresher food.
- Engage neighborhood and other community associations
  that can support efforts to enhance the social and spiritual
  component of food. This may include activities such as
  supporting efforts to create neighborhood gardens, sharing
  rides to larger (e.g., less expensive and greater variety)
  grocery stores, supporting efforts for families to more
  frequently have family meals together and others.

#### Mental Health and Substance Abuse

Activities in this category were included in broader discussions among Leadership Team members and include the following:

- Reviewing options for Mental Health First Aid training for health care providers, first responders and others.
- Maintaining or further enhancing preventive and early intervention mental health education programs.
- Review current crisis services and modify, as needed.
- Additional outreach to community groups highly at-risk of contracting, or suffering from, HIV / AIDS.

## **Appendices**



This document contains the following appendices:

APPENDIX A: COMMUNITY HEALTH NEEDS ASSESSMENT SURVEY

**APPENDIX B: ACTIVITIES IN RESPONSE TO 2016-2018 PRIORITIZED NEEDS** 

**APPENDIX C: LIST OF PRIORITIZED COMMUNITY NEEDS** 

**APPENDIX D: FOCUS GROUP MODERATOR'S GUIDES** 

**APPENDIX E: FOCUS GROUP DETAILS BY GROUP** 

**APPENDIX F: LEADERSHIP PRIORITIZATION PRESENTATION** 

APPENDIX G: EXISTING NURSING, ASSISTED LIVING, OR RESIDENTIAL CARE FACILITIES

APPENDIX H: ORGANIZATIONS INCLUDED IN CHNA RESEARCH OUTREACH EFFORTS

**APPENDIX I: COMMUNITY SURVEY FREQUENCY TABLES** 

**APPENDIX J: COMMUNITY SERVICES RESOURCE GUIDE** 

#### APPENDIX A: COMMUNITY HEALTH NEEDS ASSESSMENT SURVEY

#### ST. DOMINIC HEALTH SERVICES

**COMMUNITY HEALTH NEEDS ASSESSMENT** 

## Community Telephone - FINAL

### **Introduction and Objective**

Hello, my name is (caller name). I am conducting a very brief survey on behalf of St. Dominic Hospital for the purpose of
better understanding your perceptions of health needs and services in the area.
We have just a few short questions, and would really value your input.

Screening - To begin with I have just a few of demographic questions that help us groups the responses later.

1.	[EN	what year were you born? TER 4 DIGIT YEAR] [CODE REFUSE=9999 but ninate] If "1999" or later, will thank and terminate.
2.	Wha	nt is the highest grade or year in school you completed?
		CHECK ONE
		Less than high school
		Graduated high school
		Some college or vocational training
		Graduated college (4-year Bachelor Degree)
		Completed Graduate or Professional school (Masters,
		PhD, Lawyer)
3.	Wha	at is your race?
		African-American
		American Indian

Which of the following ranges best describes your total annual household inco me last year?

mai 1	nousenoia income ias
	Less than \$25,000
	\$25,000 to \$50,000
	\$50,000 to \$75,999
	\$75,000 to \$100,000
	\$100,000 or more

Asian

Caucasian

Mixed Race

Hispanic

Other

4.		nder [MARK RESPONSE	BASED	ON	VOICE
	REC	OGNITION; DO NOT ASK]			
		Male			
		Female			
5.	Do	you have a family doctor, o	r a place	where	you go
	for	care?			
		Yes, family doctor, family he	alth center	r or cli	nic
		Yes, emergency room or wal	k-in urger	nt care	
		No			
		Other (specify)			
diff ser	ferent vices I envi	IEWER READ] A healthy of things such as the avait including behavioral healt ironmental factors to lifestyle , substance abuse, and healthy	lability on the to soce topics so	f heal cial, eo uch as	th care
6.		nking broadly about healt			•

7. For the next question, I'm going to read you a number of issues and ask you Which of the following do you feel need more focus by the community?

"improving community health" what is the first thing

We will use a scale of 1 to 3 --where 1 means that No More Focus is needed, 2 is Somewhat More Focus Needed, and 3 is Much More Focus Needed

[INTERVIEWER REPEAT SCALE AS NEEDED]

[ROTATE CATEGORIES, DO NOT READ

that comes to mind? OPEN ENDED

KEEP "MEASURES" IN CONSISTENT ORDER WITHIN DOMAIN]

8. Of all the issues we just discussed, what do you think are the top one or two greatest health issues in the community?

[RECORD TOP TWO]

9.	What sources do you normally use to find out about		A fitness tracker website like Fitbit or My Fitness Pal
	health care providers, hospitals, your own health or to		Newspaper
	monitor your own health? [DON'T READ; RECORD TOP		Television
	TWO MOST SIMILAR RESPONSE]		Radio
	☐ Social media		A physician or other healthcare worker
	☐ A hospital's website		Magazine
	A physician's website		Friends and relatives
	☐ Medical websites such as WebMD or Mayo Clinic		
	☐ A patient portal	THIS CO	OMPLETES THE STUDY – THANK YOUR FOR YOUR
	☐ Healthcare.gov	PARTICI	PATION!
	☐ Healthcare rating sites like HealthGrades or US News		
	& World Report		
	-		

CATEGORY	NEEDS	No More Focus Needed (1)	Somewhat More Focus Needed (2)	Much More Focus Needed (3)	Don't know
Social, Eco	onomic, and Physical Environment Issues				
	Transportation services for people needing to go t doctor's appointments or the hospital	o 1	2	3	DK
	Homelessness	1	2	3	DK
	Secure sources for affordable, nutritious food	1	2	3	DK
	Affordable quality child care	1	2	3	DK
	Transportation	1	2	3	DK
	Homelessness	1	2	3	DK
	Job readiness	1	2	3	DK
Medical/H	ealth Issues				
	Primary care services	1	2	3	DK
	Emergency care and trauma services				DK
	Specialty services	1	2	3	DK
	Long term care or dementia care	1	2	3	DK
	Affordable healthcare services for people or families with low income	1	2	3	DK
	Prescription assistance	1	2	3	DK
Mental he	alth and Substance Use Disorders				
	Counseling services for depression or anxiety	1	2	3	DK
	Counseling services for adolescents / children	1	2	3	DK
	Early intervention for substance use disorders	1	2	3	DK
	MAT for opioid addiction	1	2	3	DK
	Post-addictions treatment support programs	1	2	3	DK
	Crisis care programs for mental health	1	2	3	DK

CATEGORY	NEEDS	No More Focus Needed (1)	Somewhat More Focus Needed (2)	Much More Focus Needed (3)	Don't know
Risky and	Protective Lifestyle Behaviors				
	Programs for diabetes and/or obesity	1	2	3	DK
	Caring for aging parents and resources to help	1	2	3	DK
	Parenting classes	1	2	3	DK
	HIV AIDS testing	1	2	3	DK
	Heart health or cardiovascular health	1	2	3	DK

## **APPENDIX B: ACTIVITIES IN RESPONSE TO 2016-2018 PRIORITIZED NEEDS**

Disparity or Community	Need Res	Results		
	2016	2017		
Access to Care/Senior Health Services	Served children and seniors in Hinds, Rankin, Madison and Sunflower counties through the Care-A-Van program. The mobile screening service hosted by St. Dominic's traveled to schools providing 434 screening programs and 183 educational programs, which resulted in 6,120 people served and 2,151 individuals referred for additional care. St. Dominic's employees also contributed 556 volunteer hours to the service.	Served nearly 4,200 vulnerable children and mature adults throughout the state in 2017 through the Care-A-Van program. The mobile screening service hosted by St. Dominic's traveled to schools screening and educational programs. St. Dominic's employees contributed approximately 600 volunteer hours to the service.		
Access to Care		Added three care access points to the overall network, bringing the total up to 58 by the end of 2017. Early in the year St. Dominic's tele-stroke services were launched at Delta Regional Medical Center in Greenville. Later clinical outreach (specialists visiting rural areas) began operating in Kosciusko with Premier Medical Group and a new family medicine site was added in Flowood.		
Behavioral or Mental Health	Conducted screening or education events in communities throughout the state. At five events 1,079 people were screened for anxiety and depression disorders. Another 12 events covered topics from general mental health to women's mental health and geriatric mental health. In some case screenings were also conducted. Just over 2,000 community members attended these events throughout the year.	Conducted screening or education events in communities throughout the state. At two events 700 people were screened for anxiety and depression disorders. Another nine events covered topics from general mental health to adult mental health, including geriatric mental health. Over 1,500 community members attended these events throughout the year.		
Chronic Disease Care and Screenings	Conducted screening or education events at local businesses. The events focused on heart and cancer screenings. In all, 1,757 community members attended education events and/or were screened at 22 separate events.	Conducted screening or education events at local businesses. The events focused on heart and cancer screenings. In all 1,487 community members attended education events and/or were screened at 20 separate events.		
HIV Prevention and Treatment		Initiated social service referrals from St. Dominic's Community Health Clinic to the Mississippi Department of Health. In 2017 the Community Health Clinic had 13,162 patient visits. When appropriate, HIV prevention was discussed with patients For testing, the clinic has partnered with the Mississippi Department of Health. Every other month a bus comes to the clinic to transport individuals who may have a need to the Department of Health for HIV testing.		

#### **APPENDIX C: LIST OF PRIORITIZED COMMUNITY NEEDS**

## **Top Health Issues in the Community from Phase 1 of the Prioritization**

Issues	Percent of Community and Leadership Team Members		Percent of Community and Leadership Team Members
Drug abuse	15.7%	Nutrition and food related	3.3%
Mental health	12.7%	Health literacy	3.0%
Affordable care	11.7%	Cancer care	2.7%
Homelessness	11.7%	Prescription drug affordabil	ity 2.7%
Obesity	11.3%	Job readiness	2.7%
Senior care	10.3%	Health insurance	2.3%
Opioids	8.3%	Childcare	1.7%
HIV / AIDS	6.7%	Smoking	1.3%
Diabetes	6.7%	Dementia	1.0%
Heart disease	6.0%	Primary care	0.7%
Transportation	4.7%	Children's health care	0.3%
Access to care	3.7%	Other health care	0.3%



#### **APPENDIX D: FOCUS GROUP MODERATOR'S GUIDES**

#### ST. DOMINIC HEALTH SERVICES

**COMMUNITY HEALTH NEEDS ASSESSMENT** 

## Community Discussion Guide - Core Template

#### **Introduction and Objective**

- Explain the general purpose of the discussion. As you were told in the recruiting process, the purpose of the discussion is to learn more about community health-related needs and currently available resources, and to collect your insights regarding service gaps and ways to better meet needs.
- Explain the necessity for note-taking, audio taping and reporting. The session is being audiotaped to assist us in recalling what you say. I will be describing our discussion in a written report. However, individual names will not be used.
- Seek participants' honest thoughts and opinions. Frank opinions are the key to this process. There are no right or wrong answers to questions I'm going to ask. I'd like to hear from each of you and learn more about your opinions, both positive and negative. Please be respectful of the opinions of others.
- Describe logistics. Restroom location; Refreshments; One hour and thirty minutes maximum.
- Describe protocol for those who have not been to a group before. For those of you who have not been to one of these discussions before, the basic process is that I will be asking questions throughout our discussion. However please feel free to speak up at any time. In fact, I'd encourage you to respond directly to the comments other people make. If you don't understand a question, please let me know. We are here to ask questions, listen, and make sure everyone has a chance to share and feels comfortable.
- Questions? Do you have any questions for me before we start?

#### **Interview Questionnaire**

1. To start with, let's take a minute to go around the table, say our names and introduce ourselves. As you do, please share one thing you like about living in the community.

## **Current Perceptions about Healthy** Communities, Access and Top Needs

When I say a "healthy community" or "improving community health" what is the first thing that comes to mind?

PROBES: Types of issues (disease management, public safety, behavioral health, social services, environmental issues, economic issues, etc.), target groups, or individuals?

3. At a high level, how would you describe the current availability and access to health services in the area?

PROBE: Primary Care, Specialty Care, Emergency Care

4. What groups of people are especially vulnerable to poor health and/or underserved from your perspective?

Next I'd like to quickly go around the room and list the top health needs from your perspective [as seniors, community members, board members, etc.)

5. From your perspective what are the top critical community health-related issues [that YOUR ORGANIZA-TION addresses?]

## **Current Areas of Needs**

Next, I'd like to talk about the most critical community healthrelated needs and their impact — particularly as they relate to activities where St. Dominic's may be able to contribute.

I am going read four broad categories of needs: Social and Physical Environment Services, Disease Management and General Health Care, Mental Health and Substance Use Disorders, and Risky Behaviors, and Risk Prevention / Wellness / Staying Healthy.

For each area I'm going to ask two questions:

- What is the biggest issue in this category; and
- Who are the community stakeholders in the best position to help address this need?

#### Let's start with:

- 6. Social and Physical Environment services (e.g. homelessness, jobs,).
- What is the biggest issue in this category; and
- Who are the community stakeholders in the best position to help address this need?

- 7. Disease management and general health care (e.g., diabetes, cancer, cardiovascular disease, hypertension, infectious disease, Alzheimer's, etc.)
- What is the biggest issue in this category; and
- Who are the community stakeholders in the best position to help address this need?
- 8. Mental health and Substance Use Disorders (e.g., responses to stress, domestic violence, general clinical MH issues, etc.)
- What is the biggest issue in this category; and
- Who are the community stakeholders in the best position to help address this need?
- Risky behaviors, HIV/AIDS, Risk Prevention, Wellness (Youth oriented programs, weight loss, smoking cessation, etc.).
- What is the biggest issue in this category; and
- Who are the community stakeholders in the best position to help address this need?
- 10. Do people generally know about access to and availability of services for these issues in the region?

PROBE: Why or Why Not?



11. If you had to choose three issues among the issues that you mentioned, which of these do you feel need additional focus or attention by the whole community?

Challenge Areas & Prompts For Moderator's use	Mentioned Q6 – Q9	Needing More Focus or Attention Q11
Social and Physical Environment Housing, Income, Public safety		
Chronic disease (diabetes, hypertension, etc.) Services for adults Services for adolescents / children		
Acute care Services Cancer, heart disease, diagnostics		
Homeless services		
Access to care issues Transportation Insurance / financial Language barriers Wait times to see a provider Cultural issues		
Transitional Housing Access / Availability (i.e. Group Homes)		
Emergency Department Care Utilization, Quality, Reliance		
Geriatric Population Behavioral Health Dementia, Alzheimer's Disease Treatment / Access /Stigma		
Mental Health Depression Anxiety Disorders Intellectual Disability Services for adults Services for adolescents / children		
Risk and Protective Lifestyle Behaviors HIV AIDS Testing Food and nutrition Wellness Domestic violence		
Substance use disorders (alcohol, others) Education Early intervention MAT for Opioid Addiction Post-treatment support / care		
[OTHER TO BE ADDED, AS NEEDED]		

### **Magic Wand Question**

12. Finally, if there was one health issue that you personally could change in the area, what would it be?

PROBE FOR COMMUNITY ORGANIZATIONS AND LEADERSHIP

• Is this a short-term project or a long-term project?

• How would your organization be able to assist?

Thank you very much again for your time and thoughtful responses to our questions.

#### APPENDIX E: FOCUS GROUP DETAILS BY GROUP

## Community Members, Group 1

The first discussion group brought the perspective of people with low incomes and disabilities, as well as one voice who saw the community and its people from the perspective of having traveled widely with the military.

#### **Demographics**

- Eight women, two men
- Ages mostly around 30s and 40s (one or two closer to retirement age)
- Two white, eight black participants

This group had the widest definition of what it means to be a health community including:

- Community coming together and caring for each other
- Health clinics available
- Education
- Good paying jobs
- Good water

When asked if there was one community health issue that you could change:

- Health education (3)
- Drugs
- Violence
- Free health care
- Mental health
- Public education system

## St. Catherine's Village Residents

This was a very homogenous socio-economic group with the most experience with serious health issues and aging.

#### **Demographics**

- 12 women, two men
- Ages past or well-past retirement age
- All white with one participant of Hispanic origin
- Most grew up in or near Jackson

When thinking about what it means to be a healthy community, this groups' responses also reflected their experience and place

- Access to care, including transportation
- Less high blood pressure, stroke, heart attack
- Communication with health care providers
- Mental health care
- Being able to access care if you don't have money
- Providers with training on neurological and geriatric issues

When asked if there was one community health issue that you could change:

- More support groups (Parkinson's and Alzheimer's specifically mentioned)
- Instantly know how to stop Alzheimer's (2)
- End homelessness
- Clearinghouse for information about support groups
- Move wellness ahead of cure
- Access to health care
- Personal responsibility

## **New Directions Group**

While this group skewed older, its participants included both employed and retired people. Their common interest in health improvement made them a very active and engaged bunch with a high interest in and knowledge about health issues.

#### **Demographics**

- Four men and 12 women
- Ages over 55 with half near 55-65 and the half other closer to 65-75.
- Participants included five blacks (women), nine whites (four men, five women), one Hispanic and one Asian

The definition of what it means to be a healthy community included:

- Wholesome, nice, clean
- Available health care resources
- Low crime rate
- Active, living in harmony, progressive
- Getting to know your neighbors, involvement in the community
- Relatively free of illnesses
- Good education

When asked if there was one community health issue that you could change:

- Diabetes
- Hypertension
- Breast cancer (3)
- Cancer (2)
- Drug addiction
- Metabolic syndromes, Obesity
- Alzheimer's
- Elimination of ER use for everyday things
- Health self-management
- Mental health

## Patient Advisory Group

While the Patient Advisory Group has been a semi-regular hospital-sponsored group it had recently been reorganized and had the dynamics of a community group that was familiar enough to joke with one another, but maintain its formality. Participants included people who are employed and knowledgeable about health care.

#### **Demographics**

- Ages were mostly 40-50, with few above 60 and one or two at or below 30
- Seven women, one man
- Six blacks (women) and two whites (one man, one woman)

When asked what it means to be a health community the group's combination of unfamiliarity, humor and formality was evident:

- Smoke-free businesses
- Physical and mental health
- Good catfish
- Healthy restaurants

When asked if there was one community health issue that you could change:

- More compassion in health care (2)
- Less medication for everything
- Better paying jobs for everyone (that could help people better afford health care) (5)
- Osteoporosis

## Organizational Leaders

This group included two board and two staff members who were familiar with the health needs assessment process.

This group had the widest definition of what it means to be a health community including:

- Community coming together and caring for each other
- Health clinics available
- Education
- Good paying jobs
- Water



#### APPENDIX F: LEADERSHIP PRIORITIZATION PRESENTATION



## 2019-2021 Community Health Needs Assessment (CHNA)



#### **Overview**

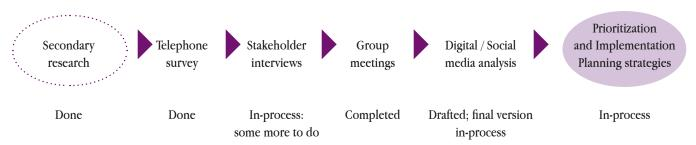
- ▶ Project Progress
  - Research conducted
  - Initial results
- ▶ Table Top Prioritization Exercise
- Next Steps
  - Finalize Qualitative Data and Interviews
  - Finalize Digital / Social media analysis
  - Report Development

## Secondary Data

- ▶ Clear links between economics and health status continue
  - There positive changes in most areas despite on-going disparities
- ▶ Lifesyle-related disease and related issues
  - Heart disease
  - Diabetes plus obesity and related issues
  - COPD and other respiratory issues
  - HIV / AIDS

## **Project Progress**

▶ Most components for the research methodology have been completed!



## **Secondary Data Population Overview**

Key Population Measures								
Measure	United States	Mississippi	Hinds Co.	Madison Co.	Rankin Co.	Service Area		
Population	325,719,178	2,984,100	239,497	104,618	152,080	496,195		
Median Age	38.1	37.5	35.1	36.9	36.9	36.3		
Median Household Income	\$55,322	\$40,528	\$38,773	\$65,924	\$59,370	\$50,810		
% Living in Poverty	11%	17.1%	19.9%	9.3%	6.4%	11.9%		
Ethnicity								
% White	62.0%	57.2%	25.7%	55.9%	75.2%	52.2%		
% African American	12.3%	37.4%	71.1%	38.1%	19.8%	42.9%		
% Hispanic or Latino	17.3%	2.9%	1.5%	2.8%	2.5%	2.3%		
% Asian or Pacific Islander	5.2%	1.0%	0.8%	2.4%	1.1%	1.4%		
% Two or More Races	2.3%	1.0%	0.6%	0.5%	1.0%	0.7%		
% No High School Diplom	na 12.3%	15.5%	12.6%	8.7%	9.1%	10.7%		
% 16+ Unemployed	4.7%	5.5%	6.5%	3.7%	3.2%	4.8%		

SOURCE: American Community Survey 2017



## Secondary Data

## **Key Changes 2015-2018**

ι	Jnited States	Mississippi	Hinds Co.	Madison Co.	Rankin Co.	Total Service A
Population (2015)	321,418,821	2,992,333	242,891	103,465	149,039	495,395
Population (2018)	325,719,178	2,984,100	239,497	104,618	152,080	496,195
Change	<b>★</b> 4,300,357	<b>♣</b> 8,233	<b>♣</b> 3,394	<b>★</b> 1,153	<b>★</b> 3,041	<b>★</b> 800
Median Age (2015)	36.5	37.0	33.9	37.3	38.0	36.4
Median Age (2018)	38.1	37.5	35.1	36.9	36.9	36.3
Change	<b>1</b> 1.6	<b>★</b> 0.5	<b>★</b> 1.2	<b>♣</b> 0.4	<b>1</b> 1.1	<b>★</b> 0.1
Percent Living in Poverty (2015	) 11.3%	17.6%	20.3%	9.8%	7.0%	12.4%
Percent Living in Poverty (2018	11.0%	17.4%	19.9%	9.3%	6.4%	11.9%
Change	<b>♣</b> 0.3%	<b>♣</b> 0.2%	<b>♣</b> 0.4%	<b>♣</b> 0.5%	<b>♣</b> 0.6%	₩0.5%
Percent Uninsured (2015)	13.0%	20.0%	21.0%	14.0%	15.0%	16.7%
Percent Uninsured (2018)	12.7%	15.0%	13.0%	11.0%	11.0%	11.7%
Change	<b>♣</b> 0.3%	<b>♣</b> 5%	<b>♣</b> 8%	<b>♣</b> 3%	<b>♣</b> 4%	<b>♦</b> 5%
Overall Health Outcomes (201 [1-82, 1 Best, 82 Worst]	5)		34	5	4	14
Overall Health Outcomes (201: [1-82, 1 Best, 82 Worst]	8)		39	3	1	14
Change			<b>1</b> 5	<b>₽</b> 2	<b>♣</b> 3	0
Median Income (2015)	\$53,889	\$54,906	\$53,843	\$90,531	\$73,107	\$72,494
Median Income (2018)	\$55,322	\$56,358	\$56,498	\$93,672	\$73,949	\$74,706
Change	<b>\$</b> 1,433	<b>\$</b> 1,452	<b>\$</b> 2,655	<b>\$</b> 3,141	<b>\$</b> \$842	<b>\$</b> 2,212
Amount of Residents Per Primary Care Physician (2015)		1,901	1,256	834	1,544	1,211
Amount of Residents Per Primary Care Physician (2018)		1,880	1,340	750	1,480	1.19
Change		<b>₽</b> 21	<b>1</b> 84	<b>₽</b> 84	<b>♣</b> 64	<b>♣</b> 1,209.81

## Secondary Data

#### Focus Area - HIV/AIDS

HIV / AIDS	Rates	per 100	,000
------------	-------	---------	------

Report Area	Population Age 13+	Population with HIV / AIDS	Population with HIV / AIDS Rate (Per 100,000 Pop.)
Report Location (PSA total)	407,927	3,044	746.21
Hinds County, MS	199,857	2,349	1,175.3
Madison County, MS	84,817	246	290
Rankin County, MS	123,253	449	364.3
Mississippi	2,469,643	9,236	374
United States	268,159,414	971,524	362.3

SOURCE: Community Commons 2017

## **Qualitative Discussions**

#### Those who are most vulnerable

- ▶ People experiencing homelessness
- ▶ Groups without access to affordable care
  - Students
  - **Immigrants**
  - Working people without insurance
- ▶ People with mental health disabilities
- ▶ Seniors living in isolation

#### **Top Areas of Need**

- ▶ Access to affordable care
  - Lack of access is largely an economic and insurance issue
  - Lack of health and /or job-ready Education is a contributing factor
- ▶ Mental health and substance abuse
  - Depression and SPMI
  - Substance use patients who come into the ER who don't have after or ongoing are
- ▶ Lifestyle-related conditions
  - Heart disease
  - Diabetes and metabolic syndrome

Population with HIV / AIDS Rate (Per 100,000 Pop.)



- Report Location (746.21)
- Mississippi (374)
- United States (362.3)

"I bave no insurance because I make too much to qualify [for Medicaid] and my employer does not provide insurance...so I use the ER."

## Telephone Survey

- Method
  - N = 300
  - Representative of Hinds, Rankin and Madison Counties
  - Demographically diverse
- Description of results
  - Stratified by age group, county and other factors
  - Aggregrated at the total service are level, where helpful
  - Synthesized to identify "service area" level needs, as well as detailed sub-population issues

#### **Top Needs Results**

Three major "need categories" overall

- Affordable health care for the underserved
- ▶ Lifestyle-related conditions
- ▶ Mental health / Substance abuse services Each has several "sub-categories" which we will discuss!
- ▶ Needs mentioned more often within specific demographics
  - Medication Assisted Treatment (MAT for opioid addiction (Whites with incomes over \$50K)
  - Early intervention for substance use disorders (Black with incomes over \$50K)
  - Long-term dementia care (Whites with incomes over \$50K)
  - HIV / AIDS Testing (Black with incomes over \$50K)

#### **Stratified Results**

- ▶ Under age 45
  - HIV / AIDS
  - Homelessness
- ▶ Incomes under \$50,000
  - HIV / AIDS
  - Homelessness
  - Transportation
  - **Job readiness**
  - Mental health care (including crisis care)

- ▶ Age 45 and older
  - Mental health care (including crisis care)
  - Prescription (Rx) assistance
- ▶ Income above \$50,000
  - Quality childcare
  - Rx assistance
  - Obesity / diabetes programs
- ▶ Race / Ethnicity; Gender
  - Consistency

#### **Results by County**

Overall, Hinds and Rankin County's ranked needs are very similar

- ▶ Hinds
  - Homelessness
  - Crisis care for mental illness
  - Mental health counseling
- ▶ Rankin
  - Homelessness
  - Crisis care for mental illness
  - Mental health counseling
- ▶ Madison
  - Homelessness
  - **Transportation**
  - Rx assistance
  - MAT / Opioid addiction care
  - Crisis care for mental illness
  - HIV / AIDS testing and care

## Hospital Discharges

#### **In-patient and Outpatient**

- Degenerative disc and other back problems
- ▶ Chronic disease care (cancer, heart disease, high blood pressure, cerebrovascular disease)
- ▶ COPD and other respiratory issues
- ▶ Screenings, abdominal pain, headaches and others discomfort

## Digital / Social Media Review

- ▶ Early indicators support existing initiatives
  - Depression and anxiety are leading and growing issues
  - Marijuana remains a big issue
  - Diabetes and hypertension concern is increasing in the community

## Initial Consensus On Areas of Need

## **Qualitative and Quantitative Telephone** Survey results...

- ▶ Affordable health care for the underserved
- ▶ Lifestyle-related conditions
- ▶ Mental health / Substance abuse services



#### Prioritization Discussion

#### **Additional Priority Community Needs?**

- ▶ Is this consistent with your expectations?
- ▶ Some common issues are NOT on the list. What might that indicate?
- ▶ Would you add to the list?

#### **Details on Consensus Needs**

#### AFFORDABLE HEALTHCARE

- Insurance coverage / co-pays / deductible
- Rx assistance
- People with existing challenges of access to care (e.g., disabilities, low income individuals and families, etc.)
- People requiring behavioral health and medical / physical healthcare services (e.g., integrated care)
- Seniors especially those with chronic conditions and those with co-morbid behavioral health and medical / physical health issues
- Services for families facing homelessness

#### **LIFESYLE-RELATED CONDITIONS**

- Heart / cardiovascular health
- Obesity
- Diabetes
- HIV / AIDS and other STDs
- Food security

Including support services (especially for seniors and underserved populations)

#### **MENTAL HEALTH AND SUBSTANCE ABUSE**

- MH and SA crisis services for adults
- MH counseling for adults
- Counseling for children and adolescents with mental illness or substance use issues
- Medication Assisted Treatment (MAT) programs
- Community Opioid strategies\*
- Post addiction support
- Endocarditis in the inpatient setting\*\*

NOTE: Things such as crisis care, health literacy, and transportation cut across all three categories.

- \* Very broad
- \*\* Not emerging in research but common

## Translating Research into Action

#### Flesh-out a Few ideas for the Implementation Plan

#### Here is the set-up...

▶ You are the Chief Marketing Officer and have a \$150,000 per year discretionary budget (each year for three years)

We will break into groups, if helpful

### Generate Some New Learning

#### Flesh-out a Few ideas for the Implementation Plan

#### Here is your assignment...

- Select a single issue within your "initial consensus need" or address system-level issues
- ▶ Define three initial requirements of steps; Who is engaged?
- ▶ Identify the hospital's role: fully manage, lead and collaborate with others, or something else.

Note: Even through it may be the Hospital's CHNA, St. Dominic's does not "own" all the issues. Collaboration is ofter the best approach.

Other success factors

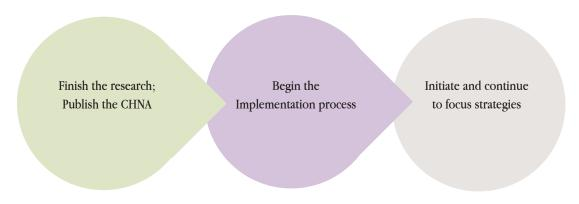


## Questions for Leaders to Think About...

To be included in the first onsite meeting next month

- ▶ Does the methodology seem reasonable?
- ▶ What people or organizations should we make sure that we engage?
- ▶ What are some of the major ways that health issues impact local businesses and other organizations?
- ▶ How do we involve all parties that need to be involved? How do we keep people engaged?
- ▶ How can your organization get involved? How can we help?

## Table Exercise Summary and Review of Next Steps



## APPENDIX G: EXISTING NURSING, ASSISTED LIVING, OR RESIDENTIAL CARE FACILITIES

### **Residential Care Alternatives - St. Dominic Hospital's Service Area**

FACILITIES			BEDS					
County	Total	Nursing Homes	Assisted Living Facilities	Residential Care Homes	Total	Nursing Homes	Assisted Living Facilities	Residential Care Homes
Hinds	41	15	10	16	2,177	1,563	392	222
Madison	13	5	6	2	897	455	341	101
Rankin	18	10	6	2	1,367	937	422	8

Beds per 100,000 Population							
County	Population	Nursing Homes	Assisted Living Facilities	Residential Care Homes			
Hinds	248,643	629	158	89			
Madison	98,468	462	346	103			
Rankin	145,165	645	291	6			

Citation: MISSISSIPPI STATE DEPARTMENT OF HEALTH, 2015.

Health Facilities Licensure and Certification



#### APPENDIX H: ORGANIZATIONS INCLUDED IN CHNA RESEARCH OUTREACH EFFORTS

A sample of the community groups who were contacted in the research include:

St. Dominic Hospital

Catholic Charities - Parish Based Ministry

**Bethany Christian Services** 

Boys & Girls Club

Catholic Charities – Rape Crisis Center

Catholic Charities Jackson

Center for Pregnancy Choices

City of Jackson Human & Cultural Services

Clinton Community Christian Corp.

DREAM Teen Outreach Program

Gateway Rescue Mission

Goodwill

Hinds Behavioral Health Services

Jackson Medical Mall Foundation

Mid-Town Partners

Mississippi Center for Justice

Mississippi Families for Kids

Mississippi Food Network

Mustard Seed

National Council on Alcoholism & Drug Dependence

Neighborhood Christian Center

**Operation Shoestring** 

Southern Poverty Law Center

**Stewpot Community Services** 

**Stewpot Ministries** 

Superintendent Canton Public Schools

Superintendent Jackson Public School System

The Center for Violence Prevention

United Way of the Capital Area

Urban Rehab Inc.



## **APPENDIX I: COMMUNITY SURVEY FREQUENCY TABLES**

## 2019-2021 Community Health Needs Assessment

#### **Telephone Survey Database**

#### **FREQUENCY TABLES**

Age Group				
	Frequency	Percent	Net Percent	Cumulative Perce
Under 25	12	4.0	4.0	4.0
25 to 34	46	15.3	15.3	19.3
34 to 44	59	19.7	19.7	39.0
45 to 54	70	23.3	23.3	62.3
55 to 64	61	20.3	20.3	82.7
65 and older	52	17.3	17.3	100.0
Total	300	100.0	100.0	
What is the highest grade or year in s	school you com	pleted?		
	Frequency	Percent	Net Percent	Cumulative Perce
Less than high school	28	9.3	9.4	9.4
Graduated high school	96	32.0	32.1	41.5
Some college or vocational training	77	25.7	25.8	67.2
Graduated College (4-Year Bachelor Degree)	81	27.0	27.1	94.3
Completed Graduate or Professional school				
(Masters, PhD, Lawyer)	17	5.7	5.7	100.0
Total	299	99.7	100.0	
No response	1	.3		
Total	300	100.0		
What is your race?				
	Frequency	Percent	Net Percent	Cumulative Perce
African American	188	62.7	62.9	62.9
American Indian	6	2.0	2.0	64.9
Caucasian	90	30.0	30.1	95.0
Hispanic	5	1.7	1.7	96.7
Mixed Race	5	1.7	1.7	98.3
Other	5	1.7	1.7	100.0
Total	299	99.7	100.0	
No response	1	.3		
Total	300	100.0		

	Frequency	Percent	Net Percent	<b>Cumulative Percent</b>
Less than \$25,000	56	18.7	25.0	25.0
\$25,000 to \$50,000	82	27.3	36.6	61.6
\$50,000 to 75,999	50	16.7	22.3	83.9
\$75,000 to \$100,000	16	5.3	7.1	91.1
\$100,000 or more	20	6.7	8.9	100.0
Total	224	74.7	100.0	
No response	76	25.3		
Total	300	100.0		

## What is your gender?

	Frequency	Percent	Net Percent	Cumulative Percent
Male	115	38.3	38.3	38.3
Female	185	61.7	61.7	100.0
Total	300	100.0	100.0	

## Do you have a family doctor, or a place where you go for care?

	Frequency	Percent	Net Percent	Cumulative Percent
Yes, family doctor, family health center or clinic	265	88.3	88.7	88.7
No	34	11.3	11.4	100.0
Total	299	99.7	100.0	
Other	1	.3		
Total	300	100.0		

## Transportation services for people needing to go to doctor's appointments or the hospital?

	Frequency	Percent	Net Percent	<b>Cumulative Percent</b>
No More Focus Needed	32	10.7	10.7	10.7
Some More Focus Needed	79	26.3	26.3	37.0
Much More Focus Needed	179	59.7	59.7	96.7
Don't Know	10	3.3	3.3	100.0
Total	300	100.0	100.0	

	Frequency	Percent	Net Percent	<b>Cumulative Percent</b>
No More Focus Needed	31	10.3	10.3	10.3
Some More Focus Needed	113	37.7	37.7	48.0
Much More Focus Needed	147	49.0	49.0	96.7
Don't Know	9	3.0	3.0	100.0
Total	300	100.0	100.0	
Affordable Quality Child Care				
	Frequency	Percent	Net Percent	Cumulative Percent
No More Focus Needed	28	9.3	9.3	9.3
Some More Focus Needed	89	29.7	29.7	39.0
Much More Focus Needed	169	56.3	56.3	95.3
Don't Know	14	4.7	4.7	100.0
Total	300	100.0	100.0	
Transportation				
	Frequency	Percent	Net Percent	Cumulative Percent
No More Focus Needed	64	21.3	21.3	21.3
Some More Focus Needed	101	33.7	33.7	55.0
Much More Focus Needed	126	42.0	42.0	97.0
Don't Know	9	3.0	3.0	100.0
Total	300	100.0	100.0	
Homelessness				
	Frequency	Percent	Net Percent	Cumulative Percent
No More Focus Needed	32	10.7	10.7	10.7
Some More Focus Needed	49	16.3	16.3	27.0
Much More Focus Needed	213	71.0	71.0	98.0
Don't Know	6	2.0	2.0	100.0

Job Readiness				
	Frequency	Percent	Net Percent	Cumulative Percent
No More Focus Needed	20	6.7	6.7	6.7
Some More Focus Needed	99	33.0	33.0	39.7
Much More Focus Needed	172	57.3	57.3	97.0
Don't Know	9	3.0	3.0	100.0
Total	300	100.0	100.0	
Primary Care Services				
	Frequency	Percent	Net Percent	Cumulative Percent
No More Focus Needed	32	10.7	10.7	10.7
Some More Focus Needed	107	35.7	35.7	46.3
Much More Focus Needed	155	51.7	51.7	98.0
Don't Know	6	2.0	2.0	100.0
Total	300	100.0	100.0	
Emergency Care and Trauma Services				
	Frequency	Percent	Net Percent	Cumulative Percent
No More Focus Needed	40	13.3	13.3	13.3
Some More Focus Needed	120	40.0	40.0	53.3
Much More Focus Needed	134	44.7	44.7	98.0
Don't Know	6	2.0	2.0	100.0
Total	300	100.0	100.0	
Specialty Services				
	Frequency	Percent	Net Percent	Cumulative Percent
No More Focus Needed	32	10.7	10.7	10.7
		38.3	38.3	49.0
Some More Focus Needed	115			
Some More Focus Needed  Much More Focus Needed	130	43.3	43.3	92.3
			43.3 7.7	92.3 100.0

Long Term Care or Dementia C				
	Frequency	Percent	Net Percent	Cumulative Percent
No More Focus Needed	19	6.3	6.3	6.3
Some More Focus Needed	89	29.7	29.7	36.0
Much More Focus Needed	175	58.3	58.3	94.3
Don't Know	17	5.7	5.7	100.0
Total	300	100.0	100.0	
Affordable Health Care Service	es for People or Famili	ies with Lov	v Income	
	Frequency	Percent	Net Percent	Cumulative Percent
No More Focus Needed	13	4.3	4.3	4.3
Some More Focus Needed	48	16.0	16.0	20.3
Much More Focus Needed	234	78.0	78.0	98.3
Don't Know	5	1.7	1.7	100.0
Total	300	100.0	100.0	
<b>Prescription Assistance</b>				
	Frequency	Percent	Net Percent	Cumulative Percent
No More Focus Needed	28	9.3	9.3	9.3
Some More Focus Needed	88	29.3	29.3	38.7
Much More Focus Needed	177	59.0	59.0	97.7
Don't Know	7	2.3	2.3	100.0
Total	300	100.0	100.0	
Counseling Services for Depre	ssion or Anxiety			
	Frequency	Percent	Net Percent	Cumulative Percent
No More Focus Needed	24	8.0	8.0	8.0
Some More Focus Needed	79	26.3	26.3	34.3
Much More Focus Needed	194	64.7	64.7	98.0
	2	1.0	1.0	100.0
Don't Know	3	1.0	1.0	100.0

Counseling Services for adoles	scents / children			
	Frequency	Percent	Net Percent	Cumulative Percen
No More Focus Needed	23	7.7	7.7	7.7
Some More Focus Needed	78	26.0	26.0	33.7
Much More Focus Needed	191	63.7	63.7	97.3
Don't Know	8	2.7	2.7	100.0
Total	300	100.0	100.0	
Early intervention for substance	e use disorders			
	Frequency	Percent	Net Percent	Cumulative Percer
No More Focus Needed	21	7.0	7.0	7.0
Some More Focus Needed	77	25.7	25.7	32.7
Much More Focus Needed	191	63.7	63.7	96.3
Don't Know	11	3.7	3.7	100.0
Total	300	100.0	100.0	
Medical Assisted Treatment fo	r Opioid Addiction			
	Frequency	Percent	Net Percent	Cumulative Percer
No More Focus Needed	22	7.3	7.3	7.3
Some More Focus Needed	67	22.3	22.3	29.7
Much More Focus Needed	192	64.0	64.0	93.7
Don't Know	19	6.3	6.3	100.0
Total	300	100.0	100.0	
Post-Addictions Treatment sup	pport programs			
	Frequency	Percent	Net Percent	Cumulative Percei
No More Focus Needed	18	6.0	6.0	6.0
Some More Focus Needed	92	30.7	30.7	36.7
Maril Mari Paris Nat 1. 1	184	61.3	61.3	98.0
Much More Focus Needed				
Don't Know	6	2.0	2.0	100.0

<b>Crisis Care Programs for Ment</b>	al Health			
	Frequency	Percent	Net Percent	Cumulative Percent
No More Focus Needed	24	8.0	8.0	8.0
Some More Focus Needed	60	20.0	20.0	28.0
Much More Focus Needed	211	70.3	70.3	98.3
Don't Know	5	1.7	1.7	100.0
Total	300	100.0	100.0	
Programs for Diabetes and/or C	Obesity			
	Frequency	Percent	Net Percent	Cumulative Percen
No More Focus Needed	19	6.3	6.3	6.3
Some More Focus Needed	94	31.3	31.3	37.3
Much More Focus Needed	182	60.7	60.7	98.3
Don't Know	5	1.7	1.7	100.0
Total	300	100.0	100.0	
Caring for Aging Parents and R	Resources to Help			
	Frequency	Percent	Net Percent	Cumulative Percent
No More Focus Needed	24	8.0	8.0	8.0
Some More Focus Needed	91	30.3	30.3	38.3
Much More Focus Needed	179	59.7	59.7	98.0
Don't Know	6	2.0	2.0	100.0
Total	300	100.0	100.0	
Parenting Classes				
	Frequency	Percent	Net Percent	Cumulative Percen
	42	14.0	14.0	14.0
No More Focus Needed		- / -	34.0	48.0
No More Focus Needed  Some More Focus Needed	102	34.0	<i>J</i> 1.0	10.0
	102 145	48.3	48.3	96.3
Some More Focus Needed				

Frequency	Percent	Net Percent	<b>Cumulative Percent</b>
26	8.7	8.7	8.7
63	21.0	21.0	29.7
193	64.3	64.3	94.0
18	6.0	6.0	100.0
300	100.0	100.0	
	26 63 193 18	26 8.7 63 21.0 193 64.3 18 6.0	26     8.7     8.7       63     21.0     21.0       193     64.3     64.3       18     6.0     6.0

#### **Heart Health or Cardiovascular Health**

	Frequency	Percent	Net Percent	<b>Cumulative Percent</b>
No More Focus Needed	25	8.3	8.3	8.3
Some More Focus Needed	99	33.0	33.0	41.3
Much More Focus Needed	167	55.7	55.7	97.0
Don't Know	9	3.0	3.0	100.0
Total	300	100.0	100.0	

## What sources do you normally use to find out about healthcare providers, hospitals, your own health or to monitor your own health?

	Frequency	Percent	Net Percent	<b>Cumulative Percent</b>
Social media	40	13.3	14.3	14.3
A hospital's website	34	11.3	12.2	26.5
A physician's website	12	4.0	4.3	30.8
Medical websites such as Web MD or Mayo Clinic	33	11.0	11.8	42.7
A patient Portal	6	2.0	2.2	44.8
Healthcare.gov	16	5.3	5.7	50.5
Healthcare rating sites like HealthGrades or US News & World Report	1	.3	.4	50.9
A fitness tracker website like Fitbit or My Fitness Pal	2	.7	.7	51.6
Newspaper	5	1.7	1.8	53.4
Television	22	7.3	7.9	61.3
A physician or other healthcare worker	75	25.0	26.9	88.2
Magazine	3	1.0	1.1	89.2
Friends and relatives	30	10.0	10.8	100.0
Total	279	93.0	100.0	
Other	21	7.0		
Total	300	100.0		

## What sources do you normally use to find out about healthcare providers, hospitals, your own health or to monitor your own health?

	Frequency	Percent	Net Percent	<b>Cumulative Percent</b>
Social media	2	.7	2.9	2.9
A hospital's website	3	1.0	4.4	7.4
A physician's website	10	3.3	14.7	22.1
Medical websites such as Web MD or Mayo Clinic	9	3.0	13.2	35.3
Healthcare.gov	7	2.3	10.3	45.6
Healthcare rating sites like HealthGrades or US News & World Report	2	.7	2.9	48.5
A fitness tracker website like Fitbit or My Fitness Pal	4	1.3	5.9	54.4
Newspaper	2	.7	2.9	57.4
Television	8	2.7	11.8	69.1
Radio	1	.3	1.5	70.6
A physician or other healthcare worker	11	3.7	16.2	86.8
Friends and relatives	9	3.0	13.2	100.0
Total	68	22.7	100.0	
System	232	77.3		
Total	300	100.0		
Cell or Landline?				
	Frequency	Percent	Net Percent	Cumulative Percent
Landline	197	65.7	65.7	65.7
Cell	103	34.3	34.3	100.0
Total	300	100.0	100.0	
In what county do you live?				
	Frequency	Percent	Net Percent	Cumulative Percent
Hinds	140	46.7	46.7	46.7
Madison	60	20.0	20.0	66.7
Rankin	100	33.3	33.3	100.00
Total	300	100.0	100.0	

## **APPENDIX J: COMMUNITY SERVICES RESOURCE GUIDE**

Community Resources for Hinds, Madison and Rankin Co	ounties
Organization	Telephone Number
Alcohol and Drug Dependency / Mental Health	
New Visions at CMMC (only detox)	601-376-2166
Harbor House	601-371-7335
New Roads	601-939-0007
Country Oaks	601-922-0802
COPAC	601-829-2500
AA Crisis Line	601-982-0081
St. Dominic's Behavioral Health Services	601-200-3090
Yana	601-982-9279
Alliance (Meridian)	877-853-3094
Billy Brumfield	601-948-2864
Brentwood	601-936-2024
Catholic Charities Born Free (pregnant)	601-922-0026
Warren Yazoo	601-634-0181
Pine Grove	800-821-7339
Isaiah House	601-346-4445
Friendship Connection	601-373-1533
My Father's House of Freedom	601-354-0950
New Life for Women	601-355-2195
Bridge to Recovery	601-977-9353
Adult Day Care Centers	
Baptist Adult Day Health Center, Clinton MS	601-926-1222
AIDS/HIV	
Aids Clinic	601-984-4155
UMMC	601-815-3396
AHF Health Center	601-368-3440
Domestic Violence Shelters	
Angel Wings Outreach Center, Mendenhall MS	601-847-5802
Catholic Charities	601-366-0222
Center for Violence Prevention	800-266-4198
Haven House, Vicksburg MS	601-638-0555

Rape Crisis	
Center for Violence Prevention	601-366-0222
Rape Crisis Center (Crisis Line)	601-982-7273
Rape Crisis Center (counseling)	601-366-0750
Clinics	
Jackson Medical Mall Clinic (UMMC)	601-709-5140
St. Dominic Community Health Clinic	601-944-0091
Jackson Free Clinic	601-355-5161
EJ Ivory Clinic	601-914-1789
Hospitals	
Batson Children's Hospital, Jackson MS	601-815-2005
Brentwood Behavioral Health, Flowood MS	601-936-2024
Merit Health Central, Jackson MS	601-376-1000
Merit Health Rankin, Brandon MS	601-825-2811
Merit Health Madison, Madison MS	601-855-4000
Mississippi Baptist Medical Center, Jackson MS	601-968-1000
Restorative Care Hospital, Jackson MS	601-968-1042
MMRC, Jackson MS	601-981-2611
Mississippi State Hospital, Whitfield	601-351-8000
Regency Hospital, Jackson MS	601-364-6200
Merit River Oaks, Flowood MS	601-932-1030
Select Specialty Hospital, Jackson MS	601-899-3011
St. Dominic Hospital, Jackson MS	601-200-2000
UMMC, Jackson MS	601-984-1000
Miscellaneous Resources	
American Cancer Society	601-321-5500
American Red Cross	601-353-5442
Jackson Medicaid Office	601-978-2399
DHS Reporting	800-222-8000
Hinds Co Human Resources Hope House (cancer patients)	601-9233950
Hope House (cancer patients)	601-981-1260
LIFE of MS	601-696-4009
Contact Crisis Line	601-713-4357
United Way of the Capital Area	601-360-0450
Vocational Rehabilitation	601-853-5100


Calvary Baptist Church       601-354-1300         Clinton Com Christian       601-924-9436         Cornerstone Church       601-371-3323         Gateway       601-353-5864         Good Samaritan       601-355-6276         Hinds County Human Resources       601-923-3950         Lighthouse Ministries       601-969-1966         New Dimensions       601-969-9856         Rankin County Human Resources       601-825-1309         Salvation Army       601-982-4881         Food Resources       501-354-1300         Community Food Bank       601-353-2759         Cornerstone Church       601-371-3323         Families in Crisis       601-355-2535	Utility Assistance	
Clinton Com Christian         601-924-9436           Cornerstone Church         601-371-3323           Gateway         601-353-5664           Good Samaritan         601-955-6276           Hinds County Human Resources         601-923-9590           Lighthouse Ministries         601-99-1966           New Dimensions         601-99-9856           Rankin County Human Resources         601-825-1309           Salvation Army         601-982-4981           Food Resources         601-354-1300           Community Food Bank         601-354-2759           Cornerstone Church         601-351-2759           Cornerstone Church         601-351-275           First Baptist Jackson         601-391-224           Food Share         601-391-224           Food Share         601-391-392           Galloway Methodist Grace Place (hot meal)         601-383-901           Genesis House         601-353-403           Good Samaritan Center         601-355-6276           High Impact Program         601-379-4100           Iona House         601-385-4205           Madison Counties Allied Against Poverty         601-859-9816           Madison County Stewpot         601-859-9811           MS Food Network         601-355-4885 <td>•</td> <td>601.354.1300</td>	•	601.354.1300
Cornerstone Church         601-371-3323           Gateway         601-353-864           Good Samaritan         601-355-6276           Illinds County Iluman Resources         601-923-3950           Lighthouse Ministries         601-969-1966           New Dimensions         601-969-986           Rankin County Iluman Resources         601-825-1309           Salvation Army         601-825-1309           Salvation Army         601-354-300           Community Food Bank         601-354-3100           Community Food Bank         601-351-2759           Cornerstone Church         601-371-3323           Families in Crisis         601-351-2755           First Baptist Jackson         601-392-330           Galloway Methodist Grace Place (hot meal)         601-385-4865           Good Samaritan Center         601-355-6276           High Impact Program         601-395-6276           High Impact Program         601-895-9866           Madison Counties Allied Against Poverty         601-859-9211           MS Food Network         601-353-7286           Neighborhood Christian Center         601-355-4885           Operation Shoestring         601-355-4353           Salvation Army         601-355-4353           St. Andrews		
Gateway         601-353-5864           Good Samaritan         601-355-6276           Hinds County Human Resources         601-923-3950           Lighthouse Ministries         601-969-1866           New Dimensions         601-969-9856           Rankin County Human Resources         601-825-1309           Salvation Army         601-825-1309           Salvation Army         601-354-1301           Calvary Baptist Church         601-354-1300           Community Food Bank         601-353-2759           Cornerstone Church         601-353-2759           Cornerstone Church         601-355-255           First Baptist Jackson         601-949-1924           Food Share         601-982-3430           Galloway Methodist Grace Place (hot meal)         601-353-9691           Genesis House         601-353-9691           Good Samaritan Center         601-355-6276           High Impact Program         601-979-4100           Iona House         601-859-8666           Madison Counties Allied Against Poverty         601-859-8266           Madison County Stewpot         601-859-9211           MS Food Network         601-355-7286           Neighborhood Christian Center         601-355-6276           Operation Sho		
Good Samaritan         601-355-6276           Hinds County Human Resources         601-923-3950           Lighthouse Ministries         601-969-1966           New Dimensions         601-969-9856           Rankin County Human Resources         601-825-1309           Salvation Army         601-982-4881           Food Resources           Calvary Baptist Church         601-355-4790           Community Food Bank         601-355-2759           Cornerstone Church         601-371-3323           Families in Crisis         601-355-2255           First Baptist Jackson         601-982-3430           Galloway Methodist Grace Place (hot meal)         601-355-360           Genesis House         601-355-360           Good Samaritan Center         601-355-6276           High Impact Program         601-979-4100           Iona House         601-859-806           Madison County Stewpot         601-859-806           Madison County Stewpot         601-859-826           Meighborhood Christian Center         601-355-2286           Operation Shoestring         601-355-3235           Salvation Army         601-355-635           Salvation Army         601-935-1355           Sk. Matthew's Methodist		
Hinds County Human Resources         601-925-3950           Lighthouse Ministries         601-969-1866           New Dimensions         601-969-9856           Rankin County Human Resources         601-825-1309           Salvation Army         601-982-4881           Food Resources           Calvary Baptist Church         601-354-1300           Community Food Bank         601-355-2759           Cornerstone Church         601-355-2755           First Baptist Jackson         601-982-3430           Food Share         601-982-3430           Galloway Methodist Grace Place (hot meal)         601-353-9691           Genesis House         601-354-3663           Good Samaritan Center         601-355-6276           High Impact Program         601-979-4100           Iona House         601-859-9021           Madison County Stewpot         601-859-9021           MS Food Network         601-353-7286           Neighborhood Christian Center         601-355-4885           Operation Shoestring         601-353-6335           Salvation Army         601-95-4881           St. Andrews (hot meal)         601-355-2759           St. Matthew's Methodist         601-355-2759		
Lighthouse Ministries         601-969-1966           New Dimensions         601-969-9856           Rankin County Human Resources         601-825-1309           Salvation Army         601-982-4881           Food Resources           Calvary Baptist Church         601-354-1300           Community Food Bank         601-355-2759           Cornerstone Church         601-357-323           Families in Crisis         601-355-2535           First Baptist Jackson         601-949-1924           Food Share         601-982-3430           Galloway Methodist Grace Place (hot meal)         601-355-9691           Genesis House         601-355-3663           Good Samaritan Center         601-355-6276           High Impact Program         601-979-4100           Iona House         601-855-0205           Madison County Stewpot         601-859-9211           MS Food Network         601-353-7286           Neighborhood Christian Center         601-353-7286           Operation Shoestring         601-353-635           Salvation Army         601-982-4881           St. Andrews (hot meal)         601-354-1535           St. Matthew's Methodist         601-353-2759		
New Dimensions         601-969-9856           Rankin County Human Resources         601-825-1309           Salvation Army         601-982-4881           Food Resources           Calvary Baptist Church         601-354-1300           Community Food Bank         601-353-2759           Cornerstone Church         601-353-2759           Cornerstone Church         601-355-2535           First Baptist Jackson         601-992-3430           Food Share         601-982-3430           Galloway Methodist Grace Place (hot meal)         601-353-9691           Genesis House         601-354-3663           Good Samaritan Center         601-355-6276           High Impact Program         601-979-4110           Iona House         601-859-9211           Madison Counties Allied Against Poverty         601-859-9216           Madison County Stewpot         601-859-9211           MS Food Network         601-353-7286           Neighborhood Christian Center         601-355-6276           Operation Shoestring         601-353-635           Salvation Army         601-935-635           Salvation Army         601-935-635           St. Andrews (hot meal)         601-355-2759	·	
Rankin County Human Resources         601-825-1309           Salvation Army         601-982-4881           Food Resources         601-354-1300           Community Food Bank         601-353-2759           Cornerstone Church         601-357-3323           Families in Crisis         601-355-2535           First Baptist Jackson         601-949-1924           Food Share         601-982-3430           Galloway Methodist Grace Place (hot meal)         601-353-9691           Genesis House         601-354-3663           Good Samaritan Center         601-355-6276           High Impact Program         601-979-4100           Iona House         601-853-0205           Madison Counties Allied Against Poverty         601-859-8666           Madison County Stewpot         601-355-7286           Neighborhood Christian Center         601-354-8855           Operation Shoestring         601-354-8855           Operation Shoestring         601-354-1535           St. Andrews (hot meal)         601-354-1535           St. Matthew's Methodist         601-354-7286           Stewpot (hot meal)         601-353-2759		
Salvation Army         601-982-4881           Food Resources         601-354-1300           Calvary Baptist Church         601-354-1300           Community Food Bank         601-353-2759           Cornerstone Church         601-371-3323           Families in Crisis         601-355-2535           First Baptist Jackson         601-982-3430           Galloway Methodist Grace Place (hot meal)         601-982-3430           Genesis House         601-353-9691           Genesis House         601-355-6276           High Impact Program         601-979-4100           Iona House         601-859-8666           Madison Counties Allied Against Poverty         601-859-9211           MS Food Network         601-353-7286           Neighborhood Christian Center         601-354-8855           Operation Shoestring         601-354-8855           Salvation Army         601-92-4881           St. Andrews (hot meal)         601-354-1535           St. Matthew's Methodist         601-856-9581           Stewpot (hot meal)         601-353-2759	New Dimensions	601-969-9856
Food Resources         601-354-1300           Calwary Baptist Church         601-353-2759           Cornerstone Church         601-371-3323           Families in Crisis         601-355-2555           First Baptist Jackson         601-949-1924           Food Share         601-982-3430           Galloway Methodist Grace Place (hot meal)         601-353-9691           Genesis House         601-354-3663           Good Samaritan Center         601-355-6276           High Impact Program         601-99-4100           Iona House         601-853-0205           Madison Counties Allied Against Poverty         601-859-9211           MS Food Network         601-355-7286           Neighborhood Christian Center         601-354-8855           Operation Shoestring         601-354-6355           Salvation Army         601-992-4881           St. Andrews (hot meal)         601-354-1535           St. Matthew's Methodist         601-856-9581           Stewpot (hot meal)         601-353-2759	Rankin County Human Resources	601-825-1309
Calvary Baptist Church         601-354-1300           Community Food Bank         601-353-2759           Cornerstone Church         601-371-3323           Families in Crisis         601-355-2535           First Baptist Jackson         601-949-1924           Food Share         601-982-3430           Galloway Methodist Grace Place (hot meal)         601-353-9691           Genesis House         601-354-3663           Good Samaritan Center         601-355-6276           High Impact Program         601-979-4100           Iona House         601-853-0205           Madison Counties Allied Against Poverty         601-859-9211           MS Food Network         601-859-9211           MS Food Network         601-354-8855           Operation Shoestring         601-354-6355           Salvation Army         601-992-4881           St. Andrews (hot meal)         601-354-1535           St. Matthew's Methodist         601-856-9581           Stewpot (hot meal)         601-353-2759	Salvation Army	601-982-4881
Community Food Bank         601-353-2759           Cornerstone Church         601-371-3323           Families in Crisis         601-355-2535           First Baptist Jackson         601-949-1924           Food Share         601-982-3430           Galloway Methodist Grace Place (hot meal)         601-353-9691           Genesis House         601-354-3663           Good Samaritan Center         601-355-6276           High Impact Program         601-979-4100           Iona House         601-853-0205           Madison Counties Allied Against Poverty         601-859-8666           Madison County Stewpot         601-353-7286           Neighborhood Christian Center         601-354-8855           Operation Shoestring         601-353-6335           Salvation Army         601-859-4881           St. Andrews (hot meal)         601-354-1555           St. Matthew's Methodist         601-856-9581           Stewpot (hot meal)         601-353-2759	Food Resources	
Cornerstone Church         601-371-3323           Families in Crisis         601-355-2535           First Baptist Jackson         601-949-1924           Food Share         601-982-3430           Galloway Methodist Grace Place (hot meal)         601-353-9691           Genesis House         601-354-3663           Good Samaritan Center         601-355-6276           High Impact Program         601-979-4100           Iona House         601-853-0205           Madison Counties Allied Against Poverty         601-859-9866           Madison County Stewpot         601-353-7286           Neighborhood Christian Center         601-353-7286           Neighborhood Christian Center         601-353-6355           Salvation Army         601-353-6355           Salvation Army         601-354-1535           St. Andrews (hot meal)         601-354-1535           St. Matthew's Methodist         601-353-2759	Calvary Baptist Church	601-354-1300
Families in Crisis         601-355-2535           First Baptist Jackson         601-949-1924           Food Share         601-982-3430           Galloway Methodist Grace Place (hot meal)         601-353-9691           Genesis House         601-354-3663           Good Samaritan Center         601-355-6276           High Impact Program         601-979-4100           Iona House         601-853-0205           Madison Counties Allied Against Poverty         601-859-9666           Madison County Stewpot         601-859-9211           MS Food Network         601-353-7286           Neighborhood Christian Center         601-353-6335           Operation Shoestring         601-353-6335           Salvation Army         601-982-4881           St. Andrews (hot meal)         601-354-1535           St. Matthew's Methodist         601-856-9581           Stewpot (hot meal)         601-353-2759	Community Food Bank	601-353-2759
First Baptist Jackson 601-949-1924 Food Share 601-982-3430 Galloway Methodist Grace Place (hot meal) 601-353-9691 Genesis House 601-354-3663 Good Samaritan Center 601-355-6276 High Impact Program 601-979-4100 Iona House 601-853-0205 Madison Counties Allied Against Poverty 601-859-8666 Madison County Stewpot 601-859-9211 MS Food Network 601-353-7286 Neighborhood Christian Center 601-354-8855 Operation Shoestring 601-353-6335 Salvation Army 601-982-4881 St. Andrews (hot meal) 601-353-2759 St. Matthew's Methodist 601-856-9581 Stewpot (hot meal) 601-353-2759	Cornerstone Church	601-371-3323
Food Share 601-982-3430 Galloway Methodist Grace Place (hot meal) 601-353-9691 Genesis House 601-354-3663 Good Samaritan Center 601-355-6276 High Impact Program 601-979-4100 Iona House 601-853-0205 Madison Counties Allied Against Poverty 601-859-8666 Madison County Stewpot 601-859-9211 MS Food Network 601-353-7286 Neighborhood Christian Center 601-354-8855 Operation Shoestring 601-353-6335 Salvation Army 601-982-4881 St. Andrews (hot meal) 601-354-1535 St. Matthew's Methodist 601-856-9581 Stewpot (hot meal) 601-353-2759	Families in Crisis	601-355-2535
Galloway Methodist Grace Place (hot meal)       601-353-9691         Genesis House       601-354-3663         Good Samaritan Center       601-355-6276         High Impact Program       601-979-4100         Iona House       601-853-0205         Madison Counties Allied Against Poverty       601-859-8666         Madison County Stewpot       601-859-9211         MS Food Network       601-353-7286         Neighborhood Christian Center       601-354-8855         Operation Shoestring       601-353-6335         Salvation Army       601-982-4881         St. Andrews (hot meal)       601-354-1535         St. Matthew's Methodist       601-856-9581         Stewpot (hot meal)       601-353-2759	First Baptist Jackson	601-949-1924
Genesis House       601-354-3663         Good Samaritan Center       601-355-6276         High Impact Program       601-979-4100         Iona House       601-853-0205         Madison Counties Allied Against Poverty       601-859-8666         Madison County Stewpot       601-859-9211         MS Food Network       601-353-7286         Neighborhood Christian Center       601-354-8855         Operation Shoestring       601-353-6335         Salvation Army       601-982-4881         St. Andrews (hot meal)       601-354-1535         St. Matthew's Methodist       601-856-9581         Stewpot (hot meal)       601-353-2759	Food Share	601-982-3430
Good Samaritan Center       601-355-6276         High Impact Program       601-979-4100         Iona House       601-853-0205         Madison Counties Allied Against Poverty       601-859-8666         Madison County Stewpot       601-859-9211         MS Food Network       601-353-7286         Neighborhood Christian Center       601-354-8855         Operation Shoestring       601-353-6335         Salvation Army       601-982-4881         St. Andrews (hot meal)       601-354-1535         St. Matthew's Methodist       601-856-9581         Stewpot (hot meal)       601-353-2759	Galloway Methodist Grace Place (hot meal)	601-353-9691
High Impact Program       601-979-4100         Iona House       601-853-0205         Madison Counties Allied Against Poverty       601-859-8666         Madison County Stewpot       601-859-9211         MS Food Network       601-353-7286         Neighborhood Christian Center       601-354-8855         Operation Shoestring       601-353-6335         Salvation Army       601-982-4881         St. Andrews (hot meal)       601-354-1535         St. Matthew's Methodist       601-856-9581         Stewpot (hot meal)       601-353-2759	Genesis House	601-354-3663
Iona House       601-853-0205         Madison Counties Allied Against Poverty       601-859-8666         Madison County Stewpot       601-859-9211         MS Food Network       601-353-7286         Neighborhood Christian Center       601-354-8855         Operation Shoestring       601-353-6335         Salvation Army       601-982-4881         St. Andrews (hot meal)       601-354-1535         St. Matthew's Methodist       601-856-9581         Stewpot (hot meal)       601-353-2759	Good Samaritan Center	601-355-6276
Madison Counties Allied Against Poverty       601-859-8666         Madison County Stewpot       601-859-9211         MS Food Network       601-353-7286         Neighborhood Christian Center       601-354-8855         Operation Shoestring       601-353-6335         Salvation Army       601-982-4881         St. Andrews (hot meal)       601-354-1535         St. Matthew's Methodist       601-856-9581         Stewpot (hot meal)       601-353-2759	High Impact Program	601-979-4100
Madison County Stewpot       601-859-9211         MS Food Network       601-353-7286         Neighborhood Christian Center       601-354-8855         Operation Shoestring       601-353-6335         Salvation Army       601-982-4881         St. Andrews (hot meal)       601-354-1535         St. Matthew's Methodist       601-856-9581         Stewpot (hot meal)       601-353-2759	Iona House	601-853-0205
MS Food Network       601-353-7286         Neighborhood Christian Center       601-354-8855         Operation Shoestring       601-353-6335         Salvation Army       601-982-4881         St. Andrews (hot meal)       601-354-1535         St. Matthew's Methodist       601-856-9581         Stewpot (hot meal)       601-353-2759	Madison Counties Allied Against Poverty	601-859-8666
Neighborhood Christian Center       601-354-8855         Operation Shoestring       601-353-6335         Salvation Army       601-982-4881         St. Andrews (hot meal)       601-354-1535         St. Matthew's Methodist       601-856-9581         Stewpot (hot meal)       601-353-2759	Madison County Stewpot	601-859-9211
Operation Shoestring       601-353-6335         Salvation Army       601-982-4881         St. Andrews (hot meal)       601-354-1535         St. Matthew's Methodist       601-856-9581         Stewpot (hot meal)       601-353-2759	MS Food Network	601-353-7286
Salvation Army       601-982-4881         St. Andrews (hot meal)       601-354-1535         St. Matthew's Methodist       601-856-9581         Stewpot (hot meal)       601-353-2759	Neighborhood Christian Center	601-354-8855
St. Andrews (hot meal)       601-354-1535         St. Matthew's Methodist       601-856-9581         Stewpot (hot meal)       601-353-2759	Operation Shoestring	601-353-6335
St. Matthew's Methodist       601-856-9581         Stewpot (hot meal)       601-353-2759	Salvation Army	601-982-4881
Stewpot (hot meal) 601-353-2759	St. Andrews (hot meal)	601-354-1535
	St. Matthew's Methodist	601-856-9581
Meals on Wheels (Rankin) 601-683-2401	Stewpot (hot meal)	601-353-2759
	Meals on Wheels (Rankin)	601-683-2401



Bridge to Recovery, Ridgeland MS  Catholic Charities Solomon Counseling Center, Jackson MS  Crossroads Counseling, Clinton MS  601-326-3719  Crossroads Counseling, Clinton MS  601-351-9877  Hinds Behavioral Health Services  601-321-2400  Imagine Behavioral Health, Jackson MS  601-982-5376  Metro Counseling  601-353-0502  Summit Counseling  601-939-5993  Reformed Theological Seminary, Jackson MS  601-923-1600  Region 8 Behavioral Health, Brandon MS  601-825-8800  Shepherd's Staff Counseling  601-664-0455  Three Oaks Behavioral Health  601-991-3080  Shelters
Crossroads Counseling, Clinton MS 601-351-9877 Hinds Behavioral Health Services 601-321-2400 Imagine Behavioral Health, Jackson MS 601-982-5376 Metro Counseling 601-353-0502 Summit Counseling 601-939-5993 Reformed Theological Seminary, Jackson MS 601-923-1600 Region 8 Behavioral Health, Brandon MS 601-825-8800 Shepherd's Staff Counseling 601-664-0455 Three Oaks Behavioral Health 601-991-3080 Shelters
Hinds Behavioral Health Services 601-321-2400 Imagine Behavioral Health, Jackson MS 601-982-5376 Metro Counseling 601-353-0502 Summit Counseling 601-939-5993 Reformed Theological Seminary, Jackson MS 601-923-1600 Region 8 Behavioral Health, Brandon MS 601-825-8800 Shepherd's Staff Counseling 601-664-0455 Three Oaks Behavioral Health 601-991-3080 Shelters
Imagine Behavioral Health, Jackson MS  Metro Counseling  601-982-5376  Metro Counseling  601-353-0502  Summit Counseling  601-939-5993  Reformed Theological Seminary, Jackson MS  601-923-1600  Region 8 Behavioral Health, Brandon MS  601-825-8800  Shepherd's Staff Counseling  601-664-0455  Three Oaks Behavioral Health  601-991-3080  Shelters
Metro Counseling 601-353-0502  Summit Counseling 601-939-5993  Reformed Theological Seminary, Jackson MS 601-923-1600  Region 8 Behavioral Health, Brandon MS 601-825-8800  Shepherd's Staff Counseling 601-664-0455  Three Oaks Behavioral Health 601-991-3080  Shelters
Summit Counseling 601-939-5993 Reformed Theological Seminary, Jackson MS 601-923-1600 Region 8 Behavioral Health, Brandon MS 601-825-8800 Shepherd's Staff Counseling 601-664-0455 Three Oaks Behavioral Health 601-991-3080 Shelters
Reformed Theological Seminary, Jackson MS  Region 8 Behavioral Health, Brandon MS  Shepherd's Staff Counseling  Three Oaks Behavioral Health  601-923-1600  601-825-8800  601-664-0455  Three Oaks Behavioral Health  601-991-3080  Shelters
Region 8 Behavioral Health, Brandon MS  Shepherd's Staff Counseling  601-825-8800  601-664-0455  Three Oaks Behavioral Health  601-991-3080  Shelters
Shepherd's Staff Counseling 601-664-0455 Three Oaks Behavioral Health 601-991-3080 Shelters
Three Oaks Behavioral Health 601-991-3080 Shelters
Shelters
Winguard House (male & female must work) 1279 N. West Street 39202 601-906-1976
Billy Brumfield (males only) 1244 Gallatin St 39203 601-948-2864
Flowers House (women & children only) 355 Livingston St 39202 601-949-9262
Matt's House (females) 343 Adelle Street 39202 601-948-2873
Salvation Army (males & females) 110 Presto Lane 39206 601-982-4881
God's Homeless Haven (adults) 3559 Exchange St. 39212 601-720-5078

Ony portunity Center 350 Capers Ave         601-351-8551           Grace Place Gallaway UNC 305 N Congress St (8:30-11:30 hot meal)         601-353-9691           Geri Psych         601-76-2659           Merit Health Central, Jackson MS         601-376-2659           Merit Health Rankin, Brandon MS         601-825-2811           Baptist Hospital         601-968-1051           St. Dominic's Behavioral Health - The Oakes         601-200-3090           Legal Resource         601-355-6464           MS Volunteer Lawyers Project         601-355-6464           MS Volunteer Lawyers Project         601-950-222           MG Center for Legal Services         601-936-2024           Adolescent Psychiatric Services         601-936-2024           Milance (Meridian)         601-436-2024           Alliance (Meridian)         601-436-2024           Pine Grove (at Night)         800-821-339           Diamond Grove (Lotisville)         888-349-6884           Memorial (Gullfoort)         800-821-339           Parkwood (Olive Branch)         800-821-339           St Francis (Memphis phone# is for Jackson area rep)         662-292-005           Crossroads (Alexandria LA)         800-737-3808           Oak Circle MS State Hospital (Commitments only)         601-351-8009           Akticel MS	Day Shelters	
Grace Place Gallaway UMC 305 N Congress St (8:30-11:30 hot meal)         601-359-961           Geri Psych           Merit Health Central, Jackson MS         601-362-5281           Baptist Hospital         601-982-5281           Baptist Hospital         601-980-101           St. Dominic's Behavioral Health- The Oakes         601-200-3090           Legal Resources         W.           ACILI of MS         601-355-6464           MS Volunteer Lawyers Project         601-948-6752           MC Genter for Legal Services         601-948-6752           Molescent Psychiatric Services         601-936-2024           Adliance (Meridian)         601-483-6211           Pine Grove         601-519-1555           Pine Grove (at Night)         808-821-7339           Diamond Grove (Louisville)         888-349-6884           Memorial (Gulfport)         808-831-1700           Parkwood (Olive Branch)         800-831-1700           St Francis (Memphis phone# is for Jackson area rep)         602-20-2055           Crossroads (Alexandria LA)         800-477-3420           St Francis (Memphis phone# is for Jackson area rep)         602-20-2055           Crossroads (Alexandria LA)         601-351-800           Oak Circle MS State Hospital (Commitments only)         601-351-800      <		601-351-8551
Geri Psych           Merit Health Central, Jackson MS         601-376-2659           Merit Health Rankin, Brandon MS         601-825-2811           Baptist Hospital         601-989-1051           St. Dominic's Behavioral Health-The Oakes         601-200-3090           Legal Resources         W           ACIU of MS         601-355-6464           MS Volunteer Lawyers Project         601-969-972           MS Center for Legal Services         601-948-675           Molescent Psychiatric Services         601-948-675           Adliance (Meridian)         601-483-6211           Pine Grove         601-519-1535           Pine Grove (at Night)         800-821-7339           Diamond Grove (Louisville)         888-349-6884           Memorial (Gullfort)         800-831-1700           Parkwood (Olive Branch)         800-477-3422           St Francis (Memphis phone# is for Jackson area rep)         662-292-0055           Cossroads (Alexandria LA)         800-737-3808           Oak Circle MS State Hospital (Commitments only)         601-351-8006           Absisted Living Facilities         601-948-4161           Belmont Gardens, Vicksburg, MS         601-436-8006           Chaeau Ridgeland, Ridgeland MS         601-977-9471           Barrong Fedusc of Castlew		
Merit Health Central, Jackson MS         601-376-2650           Merit Health Rankin, Brandon MS         601-825-2811           Baptist Hospital         601-968-1051           St. Dominic's Behavioral Health - The Oakes         601-200-3090           Legal Resources           ACLU of MS         601-355-6464           MS Volunteer Lawyers Project         601-960-972           MS Center for Legal Services         601-948-6752           Adolescent Psychiatric Services           Brentwood         601-936-2024           Alliance (Meridian)         601-483-6211           Pine Grove         601-519-1555           Pine Grove (at Night)         800-821-7339           Diamond Grove (Louisville)         888-349-6884           Memorial (Gulfport)         800-831-1700           Parkwood (Olive Branch)         800-477-3422           St Francis (Memphis phone# is for Jackson area rep)         662-292-0055           Cossroads (Alexandria LA)         800-737-3808           Oak Circle MS State Hospital (Commitments only)         601-351-8000           Absisted Living Facilities         601-948-4161           Belmont Gardens, Vicksburg, MS         601-948-4161           Belmont Gardens, Vicksburg, MS         601-979-9471           Harr		001-373-7071
Merit Health Rankin, Brandon MS         601-825-2811           Baptist Hospital         601-908-1051           St. Dominic's Behavioral Health - The Oakes         601-200-3000           Legal Resources           ACILI of MS         601-355-6464           MS Volunteer Lawyers Project         601-960-9572           MS Center for Legal Services         601-948-6752           Adolescent Psychiatric Services           Brentwood         601-956-2024           Alliance (Meridian)         601-488-6211           Pine Grove         601-519-1555           Pine Grove (at Night)         800-821-7339           Diamond Growe (Louisville)         888-349-6884           Memorial (Gulfport)         800-831-1700           Parkowood (Olive Branch)         800-477-3422           St Francis (Memphis phone# is for Jackson area rep)         662-292-0055           Crossroads (Alexandria LA)         800-737-3808           Oak Circle MS State Hospital (Commitments only)         601-351-800           Assisted Living Facilities         601-948-4161           Belmont Gardens, Vicksburg, MS         601-948-4161           Belmont Gardens, Vicksburg, MS         601-979-9471           Harriage House of Castlewoods, Brandon MS         601-991-1208	·	601 276 2650
Baptist Hospital         601-968-1051           St. Dominic's Behavioral Health - The Oakes         601-200-3000           Legal Resources         Tegal Resources           ACIU of MS         601-355-6464           MS Volunteer Lawyers Project         601-960-9572           MS Center for Legal Services         601-948-6752           Adolescent Psychiatric Services           Brentwood         601-936-2024           Alliance (Meridian)         601-483-6211           Pine Grove         601-519-155           Pine Grove (at Night)         800-821-7399           Diamond Grove (Louisville)         888-349-6881           Memorial (Gulfport)         800-831-1700           Parkowod (Olive Branch)         800-831-1700           St Francis (Memphis phone# is for Jackson area rep)         662-292-0055           Crossroads (Alexandria LA)         800-737-380           Oak Circle MS State Hospital (Commitments only)         601-351-800           Assisted Living Facilities         601-948-416           Belmont Gardens, Vicksburg, MS         601-948-416           Belmont Gardens, Vicksburg, MS         601-977-947           Harriange House of Castlewoods, Brandon MS         601-977-947           Heritage House of Castlewoods, Brandon MS         601-991-1208		
St. Dominic's Behavioral Health - The Oakes         601-200-3090           Legal Resources         CACLU of MS         601-355-6464           MS Volunteer Lawyers Project         601-960-9572           MS Center for Legal Services         601-948-6752           Adolescent Psychiatric Services           Brentwood         601-936-2024           Alliance (Meridian)         601-483-6211           Pine Grove         601-519-1555           Pine Grove (at Night)         800-821-7339           Diamond Grove (Louisville)         888-349-6884           Memorial (Gulfport)         800-831-1700           Parkwood (Olive Branch)         800-477-3422           St Francis (Memphis phone# is for Jackson area rep)         662-292-0055           Crossroads (Alexandria LA)         800-757-3808           Oak Circle MS State Hospital (Commitments only)         601-351-8000           Admiral Retirement Center, Jackson MS         601-948-4161           Belmont Gardens, Vicksburg, MS         601-948-4161           Belmont Gardens, Vicksburg, MS         601-977-9471           Harmony Court Assisted Living, Jackson MS         601-977-9471           Heritage House of Castlewoods, Brandon MS         601-971-1208           Hope House of Hospitality, Jackson MS         601-971-1208	·	
Legal Resources           ACLU of MS         601-355-6464           MS Volunteer Lawyers Project         601-960-9572           MS Center for Legal Services         601-948-6752           Adolescent Psychiatric Services           Brentwood         601-936-2024           Alliance (Meridian)         601-483-6211           Pine Grove         601-519-1535           Pine Grove (at Night)         800-821-7339           Diamond Grove (Louisville)         888-349-6884           Memorial (Gulfport)         800-831-1700           Parkwood (Olive Branch)         800-487-3422           St Francis (Memphis phone# is for Jackson area rep)         662-292-0055           Crossroads (Alexandria LA)         800-737-3808           Oak Circle MS State Hospital (Commitments only)         601-351-8000           Admiral Retirement Center, Jackson MS         601-948-4161           Belmont Gardens, Vicksburg, MS         601-948-4161           Belmont Gardens, Vicksburg, MS         601-97-9471           Harmony Court Assisted Living, Jackson MS         601-97-97-971           Heritage House of Castlewoods, Brandon MS         601-991-1208           Hope House of Hospitality, Jackson MS         601-991-1208           Paradise Cove Assisted Living, Jackson MS         60		
ACLU of MS         601-355-6464           MS Volunteer Lawyers Project         601-960-9572           MS Center for Legal Services         601-948-6752           Adolescent Psychiatric Services           Brentwood         601-936-2024           Alliance (Meridian)         601-483-6211           Pine Grove         601-519-1535           Pine Grove (at Night)         800-821-7339           Diamond Grove (Louisville)         888-349-6884           Memorial (Gulfport)         800-831-1700           Parkwood (Olive Branch)         800-477-3422           St Francis (Memphis phone# is for Jackson area rep)         662-292-0055           Crossroads (Alexandria LA)         800-737-3808           Oak Circle MS State Hospital (Commitments only)         601-351-800           Assisted Living Facilities           Admiral Retirement Center, Jackson MS         601-948-4161           Belmont Gardens, Vicksburg, MS         601-936-8006           Chateau Ridgeland, Ridgeland MS         601-977-9471           Harmony Court Assisted Living, Jackson MS         601-919-1208           Hope House of Castlewoods, Brandon MS         601-991-1208           Hope House of Hospitality, Jackson MS         601-992-15.207           Peach Tree Village, Brandon MS         601-		601-200-3090
MS Volunteer Lawyers Project         601-960-9572           MS Center for Legal Services         601-948-6752           Adolescent Psychiatric Services           Brentwood         601-936-2024           Alliance (Meridian)         601-483-6211           Pine Grove         601-519-1535           Pine Grove (at Night)         800-821-7339           Diamond Grove (Louisville)         888-349-6884           Memorial (Gulfport)         800-831-1700           Parkwood (Olive Branch)         800-477-3422           St Francis (Memphis phone# is for Jackson area rep)         662-292-0055           Crossroads (Alexandria LA)         800-737-3808           Oak Circle MS State Hospital (Commitments only)         601-351-8000           Assisted Living Facilities           Admiral Retirement Center, Jackson MS         601-948-4161           Belmont Gardens, Vicksburg, MS         601-948-4161           Belmont Gardens, Vicksburg, MS         601-977-9471           Harmony Court Assisted Living, Jackson MS         601-979-1208           Heritage House of Castlewoods, Brandon MS         601-991-1208           Hope House of Hospitality, Jackson MS         601-991-1208           Hope House of Hospitality, Jackson MS         601-993-1100           Peach Tree Village, Bra		
MS Center for Legal Services         601-948-6752           Adolescent Psychiatric Services         601-936-2024           Brentwood         601-936-2024           Alliance (Meridian)         601-483-6211           Pine Grove         601-519-1535           Pine Grove (at Night)         800-821-7339           Diamond Grove (Louisville)         888-349-6884           Memorial (Gulfport)         800-831-1700           Parkwood (Olive Branch)         800-477-3422           St Francis (Memphis phone# is for Jackson area rep)         662-292-0055           Crossroads (Alexandria LA)         800-737-3808           Oak Circle MS State Hospital (Commitments only)         601-351-8000           Assisted Living Facilities           Belmont Gardens, Vicksburg, MS         601-948-4161           Belmont Gardens, Vicksburg, MS         601-948-4161           Chateau Ridgeland, Ridgeland MS         601-977-9471           Harmony Court Assisted Living, Jackson MS         601-919-1208           Hope House of Hospitality, Jackson MS         601-991-1208           Paradise Cove Assisted Living, Jackson MS         601-991-1208           Paradise Cove Assisted Living, Jackson MS         601-991-1208           Reach Tree Village, Brandon MS         601-993-1100           Rode Living, Jack		601-355-6464
Adolescent Psychiatric Services         601-936-2024           Brentwood         601-936-2024           Alliance (Meridian)         601-483-6211           Pine Grove         601-519-1535           Pine Grove (at Night)         800-821-7339           Diamond Grove (Louisville)         888-349-6884           Memorial (Gulfport)         800-831-1700           Parkwood (Olive Branch)         800-477-3422           St Francis (Memphis phone# is for Jackson area rep)         662-292-0055           Crossroads (Alexandria LA)         800-737-3808           Oak Circle MS State Hospital (Commitments only)         601-351-8000           Assisted Living Facilities           Admiral Retirement Center, Jackson MS         601-948-4161           Belmont Gardens, Vicksburg, MS         601-636-8006           Chateau Ridgeland, Ridgeland MS         601-977-9471           Harmony Court Assisted Living, Jackson MS         601-991-1208           Hope House of Hospitality, Jackson MS         601-981-1260           Paradise Cove Assisted Living, Jackson MS         601-981-1260           Peach Tree Village, Brandon MS         601-933-1100           Rick Goliage And Point Assisted Living, Ridgeland MS         601-957-0727	MS Volunteer Lawyers Project	601-960-9572
Brentwood         601-936-2024           Alliance (Meridian)         601-483-6211           Pine Grove         601-519-1535           Pine Grove (at Night)         800-821-7339           Diamond Grove (Louisville)         888-349-6884           Memorial (Gulfport)         800-831-1700           Parkwood (Olive Branch)         800-477-3422           St Francis (Memphis phone# is for Jackson area rep)         662-292-0055           Crossroads (Alexandria LA)         800-737-3808           Oak Circle MS State Hospital (Commitments only)         601-351-8000           Admiral Retirement Center, Jackson MS         601-948-4161           Belmont Gardens, Vicksburg, MS         601-948-4161           Belmont Gardens, Vicksburg, MS         601-977-947           Harmony Court Assisted Living, Jackson MS         601-977-947           Hope House of Castlewoods, Brandon MS         601-911-1208           Hope House of Hospitality, Jackson MS         601-981-1260           Paradise Cove Assisted Living, Jackson MS         601-933-1100           Reach Tree Village, Brandon MS         601-933-1100           Rickledard Point Assisted Living, Ridgeland MS         601-957-0727	MS Center for Legal Services	601-948-6752
Alliance (Meridian) 601-483-6211 Pine Grove 601-519-1535 Pine Grove (at Night) 800-821-7339 Diamond Grove (Louisville) 888-349-6884 Memorial (Gulfport) 800-831-1700 Parkwood (Olive Branch) 800-477-3422 St Francis (Memphis phone# is for Jackson area rep) 662-292-0055 Crossroads (Alexandria LA) 800-737-3808 Oak Circle MS State Hospital (Commitments only) 601-351-8000 Assisted Living Facilities  Admiral Retirement Center, Jackson MS 601-948-4161 Belmont Gardens, Vicksburg, MS 601-636-8006 Chateau Ridgeland, Ridgeland MS 601-977-9471 Harmony Court Assisted Living, Jackson MS 601-971-2098 Heritage House of Castlewoods, Brandon MS 601-981-1260 Paradise Cove Assisted Living, Jackson MS 769-251-2097 Peach Tree Village, Brandon MS 601-933-1100 Ridgeland Point Assisted Living, Ridgeland MS 601-957-0727	Adolescent Psychiatric Services	
Pine Grove         601-519-1535           Pine Grove (at Night)         800-821-7339           Diamond Grove (Louisville)         888-349-6884           Memorial (Gulfport)         800-831-1700           Parkwood (Olive Branch)         800-477-3422           St Francis (Memphis phone# is for Jackson area rep)         662-292-0055           Crossroads (Alexandria LA)         800-737-3808           Oak Circle MS State Hospital (Commitments only)         601-351-8000           Assisted Living Facilities           Admiral Retirement Center, Jackson MS         601-948-4161           Belmont Gardens, Vicksburg, MS         601-636-8006           Chateau Ridgeland, Ridgeland MS         601-977-9471           Harmony Court Assisted Living, Jackson MS         601-991-1208           Heritage House of Castlewoods, Brandon MS         601-991-1208           Hope House of Hospitality, Jackson MS         601-991-1208           Paradise Cove Assisted Living, Jackson MS         601-993-1100           Paradise Cove Assisted Living, Ridgeland MS         601-933-1100           Ridgeland Point Assisted Living, Ridgeland MS         601-957-0727	Brentwood	601-936-2024
Pine Grove (at Night)         800-821-7339           Diamond Grove (Louisville)         888-349-6884           Memorial (Gulfport)         800-831-1700           Parkwood (Olive Branch)         800-477-3422           St Francis (Memphis phone# is for Jackson area rep)         662-292-0055           Crossroads (Alexandria LA)         800-737-3808           Oak Circle MS State Hospital (Commitments only)         601-351-8000           Assisted Living Facilities           Admiral Retirement Center, Jackson MS         601-948-4161           Belmont Gardens, Vicksburg, MS         601-948-4161           Chateau Ridgeland, Ridgeland MS         601-977-9471           Harmony Court Assisted Living, Jackson MS         769-251-2098           Heritage House of Castlewoods, Brandon MS         601-911-1208           Hope House of Hospitality, Jackson MS         601-981-1260           Paradise Cove Assisted Living, Jackson MS         769-251-5207           Peach Tree Village, Brandon MS         601-933-1100           Ridgeland Point Assisted Living, Ridgeland MS         601-957-0727	Alliance (Meridian)	601-483-6211
Diamond Grove (Louisville)         888-349-6884           Memorial (Gulfport)         800-831-1700           Parkwood (Olive Branch)         800-477-3422           St Francis (Memphis phone# is for Jackson area rep)         662-292-0055           Crossroads (Alexandria LA)         800-737-3808           Oak Circle MS State Hospital (Commitments only)         601-351-8000           Assisted Living Facilities           Admiral Retirement Center, Jackson MS         601-948-4161           Belmont Gardens, Vicksburg, MS         601-636-8006           Chateau Ridgeland, Ridgeland MS         601-977-9471           Harmony Court Assisted Living, Jackson MS         601-997-2098           Heritage House of Castlewoods, Brandon MS         601-991-1208           Hope House of Hospitality, Jackson MS         601-981-1260           Paradise Cove Assisted Living, Jackson MS         601-931-1100           Pach Tree Village, Brandon MS         601-933-1100           Ridgeland Point Assisted Living, Ridgeland MS         601-957-0727	Pine Grove	601-519-1535
Memorial (Gulfport)         800-831-1700           Parkwood (Olive Branch)         800-477-3422           St Francis (Memphis phone# is for Jackson area rep)         662-292-0055           Crossroads (Alexandria LA)         800-737-3808           Oak Circle MS State Hospital (Commitments only)         601-351-8000           Assisted Living Facilities           Admiral Retirement Center, Jackson MS         601-948-4161           Belmont Gardens, Vicksburg, MS         601-948-4161           Chateau Ridgeland, Ridgeland MS         601-977-9471           Harmony Court Assisted Living, Jackson MS         769-251-2098           Heritage House of Castlewoods, Brandon MS         601-919-1208           Hope House of Hospitality, Jackson MS         601-981-1260           Paradise Cove Assisted Living, Jackson MS         769-251-5207           Peach Tree Village, Brandon MS         601-933-1100           Ridgeland Point Assisted Living, Ridgeland MS         601-957-0727	Pine Grove (at Night)	800-821-7339
Parkwood (Olive Branch)       800-477-3422         St Francis (Memphis phone# is for Jackson area rep)       662-292-0055         Crossroads (Alexandria LA)       800-737-3808         Oak Circle MS State Hospital (Commitments only)       601-351-8000         Assisted Living Facilities         Admiral Retirement Center, Jackson MS       601-948-4161         Belmont Gardens, Vicksburg, MS       601-636-8006         Chateau Ridgeland, Ridgeland MS       601-977-9471         Harmony Court Assisted Living, Jackson MS       769-251-2098         Heritage House of Castlewoods, Brandon MS       601-919-1208         Hope House of Hospitality, Jackson MS       601-981-1260         Paradise Cove Assisted Living, Jackson MS       769-251-5207         Peach Tree Village, Brandon MS       601-933-1100         Ridgeland Point Assisted Living, Ridgeland MS       601-957-0727	Diamond Grove (Louisville)	888-349-6884
St Francis (Memphis phone# is for Jackson area rep)  Crossroads (Alexandria LA)  Oak Circle MS State Hospital (Commitments only)  Assisted Living Facilities  Admiral Retirement Center, Jackson MS  601-948-4161  Belmont Gardens, Vicksburg, MS  601-636-8006  Chateau Ridgeland, Ridgeland MS  601-977-9471  Harmony Court Assisted Living, Jackson MS  601-919-1208  Heritage House of Castlewoods, Brandon MS  601-981-1260  Paradise Cove Assisted Living, Jackson MS  601-933-1100  Ridgeland Point Assisted Living, Ridgeland MS  601-957-0727	Memorial (Gulfport)	800-831-1700
Crossroads (Alexandria LA) 800-737-3808 Oak Circle MS State Hospital (Commitments only) 601-351-8000  Assisted Living Facilities  Admiral Retirement Center, Jackson MS 601-948-4161 Belmont Gardens, Vicksburg, MS 601-636-8006 Chateau Ridgeland, Ridgeland MS 601-977-9471 Harmony Court Assisted Living, Jackson MS 769-251-2098 Heritage House of Castlewoods, Brandon MS 601-981-1260 Paradise Cove Assisted Living, Jackson MS 769-251-5207 Peach Tree Village, Brandon MS 601-933-1100 Ridgeland Point Assisted Living, Ridgeland MS 601-957-0727	Parkwood (Olive Branch)	800-477-3422
Oak Circle MS State Hospital (Commitments only)  Assisted Living Facilities  Admiral Retirement Center, Jackson MS  601-948-4161  Belmont Gardens, Vicksburg, MS  601-636-8006  Chateau Ridgeland, Ridgeland MS  601-977-9471  Harmony Court Assisted Living, Jackson MS  601-998-1-2098  Heritage House of Castlewoods, Brandon MS  601-991-1208  Hope House of Hospitality, Jackson MS  601-981-1260  Paradise Cove Assisted Living, Jackson MS  601-933-1100  Ridgeland Point Assisted Living, Ridgeland MS  601-957-0727	St Francis (Memphis phone# is for Jackson area rep)	662-292-0055
Assisted Living Facilities  Admiral Retirement Center, Jackson MS 601-948-4161  Belmont Gardens, Vicksburg, MS 601-636-8006  Chateau Ridgeland, Ridgeland MS 601-977-9471  Harmony Court Assisted Living, Jackson MS 769-251-2098  Heritage House of Castlewoods, Brandon MS 601-919-1208  Hope House of Hospitality, Jackson MS 601-981-1260  Paradise Cove Assisted Living, Jackson MS 601-933-1100  Ridgeland Point Assisted Living, Ridgeland MS 601-957-0727	Crossroads (Alexandria LA)	800-737-3808
Admiral Retirement Center, Jackson MS 601-948-4161  Belmont Gardens, Vicksburg, MS 601-636-8006  Chateau Ridgeland, Ridgeland MS 601-977-9471  Harmony Court Assisted Living, Jackson MS 769-251-2098  Heritage House of Castlewoods, Brandon MS 601-919-1208  Hope House of Hospitality, Jackson MS 601-981-1260  Paradise Cove Assisted Living, Jackson MS 769-251-5207  Peach Tree Village, Brandon MS 601-933-1100  Ridgeland Point Assisted Living, Ridgeland MS	Oak Circle MS State Hospital (Commitments only)	601-351-8000
Belmont Gardens, Vicksburg, MS  Chateau Ridgeland, Ridgeland MS  Harmony Court Assisted Living, Jackson MS  Heritage House of Castlewoods, Brandon MS  Hope House of Hospitality, Jackson MS  Faradise Cove Assisted Living, Jackson MS  Paradise Cove Assisted Living, Jackson MS  Ridgeland Point Assisted Living, Ridgeland MS  601-933-1100  Ridgeland Point Assisted Living, Ridgeland MS	Assisted Living Facilities	
Chateau Ridgeland, Ridgeland MS 601-977-9471 Harmony Court Assisted Living, Jackson MS 769-251-2098 Heritage House of Castlewoods, Brandon MS 601-919-1208 Hope House of Hospitality, Jackson MS 601-981-1260 Paradise Cove Assisted Living, Jackson MS 769-251-5207 Peach Tree Village, Brandon MS 601-933-1100 Ridgeland Point Assisted Living, Ridgeland MS	Admiral Retirement Center, Jackson MS	601-948-4161
Harmony Court Assisted Living, Jackson MS  Heritage House of Castlewoods, Brandon MS  Hope House of Hospitality, Jackson MS  601-919-1208  Paradise Cove Assisted Living, Jackson MS  769-251-5207  Peach Tree Village, Brandon MS  601-933-1100  Ridgeland Point Assisted Living, Ridgeland MS  601-957-0727	Belmont Gardens, Vicksburg, MS	601-636-8006
Heritage House of Castlewoods, Brandon MS  Hope House of Hospitality, Jackson MS  601-919-1208  Paradise Cove Assisted Living, Jackson MS  769-251-5207  Peach Tree Village, Brandon MS  601-933-1100  Ridgeland Point Assisted Living, Ridgeland MS  601-957-0727	Chateau Ridgeland, Ridgeland MS	601-977-9471
Hope House of Hospitality, Jackson MS 601-981-1260 Paradise Cove Assisted Living, Jackson MS 769-251-5207 Peach Tree Village, Brandon MS 601-933-1100 Ridgeland Point Assisted Living, Ridgeland MS 601-957-0727	Harmony Court Assisted Living, Jackson MS	769-251-2098
Paradise Cove Assisted Living, Jackson MS  Peach Tree Village, Brandon MS  601-933-1100  Ridgeland Point Assisted Living, Ridgeland MS  601-957-0727	Heritage House of Castlewoods, Brandon MS	601-919-1208
Peach Tree Village, Brandon MS 601-933-1100 Ridgeland Point Assisted Living, Ridgeland MS 601-957-0727	Hope House of Hospitality, Jackson MS	601-981-1260
Ridgeland Point Assisted Living, Ridgeland MS 601-957-0727	Paradise Cove Assisted Living, Jackson MS	769-251-5207
	Peach Tree Village, Brandon MS	601-933-1100
Riggs Manor Retirement, Raymond MS 601-857-5011	Ridgeland Point Assisted Living, Ridgeland MS	601-957-0727
		601-857-5011

St. Catherine's Village, Madison MS	601-856-0125
The Blake of Township, Ridgeland MS	601-500-7955
The Oaks at Trace Points, Clinton MS	601-926-1188
The Orchard, Ridgeland MS	601-856-2205
Trace Pointe, Clinton MS	601-926-1224
Villa South, Florence MS	601-845-1888
Home Health Agencies	
Amedisys	601-420-2056
Camellia	601-939-6428
Deaconess	601-933-4903
Gentiva	601-362-7801
Mid-Delta-Madison County Only	601-855-2400
Mississippi Home Care	601-352-5063
Sta-Home Health	601-961-4367
Hospice Agencies	



Alpha Healthcare and Hospice, LLC, Jackson MS	601-977-1198
Camellia Hospice, Flowood MS	601-932-9066
Compassionate Hospice Care, Jackson MS	601-923-8070
Cornerstone Palliative and Hospice, Clinton MS	601-925-0080
Gentiva Hospice, Jackson MS	601-983-3193
Holistic Care Hospice, Jackson MS	601-346-7737
Hospice Advantage, Jackson MS	601-956-9755
Hospice Care at Home, Jackson MS	601-713-0061
Hospice Ministries-Home, Ridgeland MS	601-898-1053
Kare-In-Home Hospice, Ridgeland MS	601-605-3881
Mid Delta Hospice, Canton MS	601-855-2400
Miracle Care Hospice, Jackson MS	601-982-1909
North Lion Hospice & Palliative Care, Jackson MS	601-321-8812
Our Family Home Hospice, Jackson MS	601-362-1712
Pax Hospice, Ridgeland MS	601-991-3840
Physician Hospice, Jackson MS	601-949-8900
Serenity Premier Hospice, Jackson/Vicksburg MS	601-968-9162
South West Hospice Care, Byram MS	769-524-3974
Southern Care, Clinton MS	601-924-8285
Sta-Home Hospice, Jackson MS	601-961-4367
Private Nursing /Sitter Services	
Amada Senior Care, Jackson MS	601-864-3752
AT Home and Personal Care, Byram MS	601-201-3421
Alpha Healthcare and Nursing, LLC	601-977-1198
Always There Senior Care, Brandon MS	601-260-1081
Caring Senior Service, Jackson MS	601-368-8467
Comfort Keepers, Jackson MS	601-206-1234
Compassionate Sitter Services, Jackson MS	601-291-0761
Covenant Caregivers, Madison MS	601-856-5660
F and S Sitters Ministry, Jackson MS	800-314-9278
Home Instead, Clinton MS	601-926-1181
Keba Care, Jackson MS	601-982-1762
Loving Hands, Jackson MS	601-213-2573

Marie Care, Jackson MS	601-497-4861
Metro East Healthcare Service, Jackson MS	601-317-0563
Nurse Stat, Jackson MS	601-991-2202
Orchard Care Inc., Ridgeland MS	601-856-2205
Oxford Healthcare, Jackson MS	601-982-7311
Patricia Sitters, Jackson MS	601-924-7268
Pro Nursing Clinton, Clinton MS	866-924-7062
Professional Private Duty Nursing, Jackson MS	601-982-4700
Senior Home Care, Madison MS	601-573-7970
Sitters LLC, Ridgeland MS	601-981-3661
Southern Health Care, Jackson MS	601-933-0037
T and L Sitter, LLC, Jackson MS	601-366-1911
Jackson Area Skilled Nursing Facilities	
Belhaven Nursing Home, Jackson MS	601-355-0763
Brandon Court Nursing Home, Brandon MS	601-664-2259
Brandon Nursing & Rehab Center, Brandon MS	601-664-2259
Briar Hill Rest Home, Florence MS	601-939-6371
Chadwick Nursing & Rehab Center, Jackson MS	601-372-0231
Clinton HealthCare, Clinton MS	601-924-2996
Community Nursing Home, Inc., Jackson MS	601-355-0617
Compere's Nursing Home, Jackson MS	601-948-6531
Cottage Grove Nursing Home, Jackson MS	601-366-6461
Forest Hill Nursing Center, Jackson MS	601-372-0141
Highland Home, Ridgeland MS	601-853-0415
Hinds County Nursing & Rehab Center, Jackson MS	601-362-5394
Jaquith/MS State Hospital, Whitfield MS	601-351-8051
Lakeland Nursing & Rehab Center, Jackson MS	601-982-5505
Madison County Nursing Home, Canton MS	601-855-5790
Magnolia Nursing Home, Jackson MS	601-366-1712
Manhattan Nursing & Rehab Center, Jackson MS	601-982-7421
Methodist Specialty Care Center, Jackson MS	601-420-7760
Nichols Center, formerly known The Home Place/Bond Home, Madison MS	601-853-4343
Pleasant Hills Community Living Center, Jackson MS	601-371-1700

Jackson Area Skilled Nursing Facilities (Continued)	
St. Catherine's Village–Siena Center, Madison MS	601-856-0125
The Arbor, Ridgeland MS	601-856-2205
Trinity Mission Health & Rehab of Clinton, LLC, Clinton MS	601-924-7043
VA State Home, Jackson MS	601-353-6142
Willow Creek Retirement Center, Jackson MS	601-863-4201
Wisteria Gardens, Pearl MS	601-988-6800
Transportation Services	
AMR Ambulance and W/C Van	601-982-7911
Madison Transit Citizens Services	601-855-5710
Medicaid Transport (MTM)	866-331-6004
Deaf Interpreter Services	
Deaf Links	601-941-8384/601-941-814
Jackson Life Signs	601-940-2526
Low Income Housing	
Housing Authority	601-373-7040
Jackson Housing Authority	601-362-0885
Jackson Metro Housing Partnership Inc.	601-969-1895
US Department of Housing and Urban Development	601-965-4757
Jackson Area Cancer Support Groups	
St. Dominic's Cancer Support Group	601-200-3070
St. Dominic's Prostate Cancer Support Group	601-200-3070
Breast Cancer Support Group	601-376-1748
Gyn. Cancer Support Group	601-948-6262
Breast Cancer Support Group	601-948-6262
Other Jackson Area Support Groups	
St. Dominic's Caregivers Support Group	601-200-6768
First Baptist Church of Jackson	601-949-1949
Brain Injury Support Group	601-981-1021
St. Dominic's Stroke Support Group	601-200-3699

